#### DENTAL BOARD OF CALIFORNIA

2005 Evergreen St., Suite 1550, Sacramento, CA 95815 P (916) 263-2300 | F (916) 263-2140 | www.dbc.ca.gov



#### **DENTAL ASSISTING COUNCIL**

#### NOTICE OF TELECONFERENCE MEETING

Council Members

Melinda Cazares, RDA, Chair Jeri Fowler, CDA, RDAEF, OA, Vice Chair Michele Jawad, RDA, M.A.ED Cara Miyasaki, RDA, RDHEF, MS Rosalinda Olague, RDA, BA Joanne Pacheco, RDH, MAOB Traci Reed-Espinoza, RDAEF **August 19, 2021** 

Action may be taken on any item listed on the agenda.

The Dental Assisting Council (Council) of the Dental Board of California (Board) will meet by teleconference at:

#### 9:00 a.m., Thursday, August 19, 2021

**NOTE:** Pursuant to the provisions of Governor Gavin Newsom's Executive Order N-08-21, issued on June 11, 2021, this meeting will be held by teleconference with no physical public locations.

Important Notice to the Public: The Council will hold this meeting via WebEx Events. Instructions to connect to the meeting can be found <u>HERE</u>.

To participate in the WebEx Events meeting, please log on to this website the day of the meeting:

https://dca-meetings.webex.com/dca-meetings/j.php?MTID=m4713e8cb15e373f1d64c0be391388f4a

**Event Number: 146 041 7331 Event Password: DBC08192021 (32208192 from phones)** 

Due to potential technical difficulties, please consider submitting written comments by August 13, 2021, to <a href="mailto:dentalboard@dca.ca.gov">dentalboard@dca.ca.gov</a> for consideration.

#### **AGENDA**

- 1. Call to Order/Roll Call/Establishment of a Quorum
- 2. Public Comment on Items Not on the Agenda
  Note: The Council may not discuss or take action on any matter raised during this
  Public Comment section, except to decide whether to place the matter on the
  agenda of a future meeting. (Government Code Sections 11125 and 11125.7(a).)

Dental Assisting Council Meeting Agenda August 19, 2021

Page 1 of 3

- 3. Discussion and Possible Action on April 30, 2021 Meeting Minutes [4-7]
- 4. Update on Dental Assisting Educational Program and Course Applications and Reevaluations [8-11]
- 5. Update on Dental Assisting Examination Statistics [12-26]
  - a. Registered Dental Assistant (RDA) General Written and Law and Ethics Examinations
  - b. Registered Dental Assistant in Extended Functions (RDAEF) General Written Examination
  - c. Orthodontic Assistant (OA) Permit Written Examination
  - d. Dental Sedation Assistant (DSA) Permit Written Examination
- 6. Update on Dental Assisting Licensing Statistics [27-36]
  - a. RDA License
  - b. RDAEF License
  - c. OA Permit
  - d. DSA Permit
- 7. Update Regarding Administration of RDAEF Examinations [37-38]
- 8. Update Regarding Orthodontic Assistant Written Examination [39]
- 9. Future Agenda Items
  Stakeholders are encouraged to propose items for possible consideration by the
  Council at a future meeting.

#### 10. Adjournment

This agenda can be found on the Dental Board of California website at <a href="documents-decorate-orange-decor

The meeting will be webcast, provided there are no unforeseen technical difficulties or limitations. To view the webcast, please visit <a href="mailto:thedcapage.wordpress.com/webcasts/">thedcapage.wordpress.com/webcasts/</a>. The meeting will not be cancelled if webcast is not available. Meeting adjournment may not be webcast if it is the only item that occurs after a closed session.

Government Code section 11125.7 provides the opportunity for the public to address each agenda item during discussion or consideration by the Council prior to the Council taking any action on said item. Members of the public will be provided appropriate opportunities to comment on any issues before the Council, but the Council Chair, at his or her discretion, may apportion available time among those who wish to speak. Individuals may appear before the Council to discuss items not on the agenda; however, the Council can neither discuss nor take official action on these items at the time of the same meeting (Government Code sections 11125, 11125.7(a)).

The meeting is accessible to the physically disabled. A person who needs a disability-related accommodation or modification in order to participate in the meeting may make a request by contacting Karen M. Fischer, MPA, Executive Officer, at Dental Board of California, 2005 Evergreen Street, Suite 1550, Sacramento, CA 95815, or by phone at (916) 263-2300. Providing your request at least five business days before the meeting will help ensure availability of the requested accommodation. TDD Line: (877) 729-7789



#### DENTAL BOARD OF CALIFORNIA

2005 Evergreen St., Suite 1550, Sacramento, CA 95815 P (916) 263-2300 | F (916) 263-2140 | www.dbc.ca.gov



# DENTAL BOARD OF CALIFORNIA TELECONFERENCE MEETING DENTAL ASSISTING COUNCIL MEETING MINUTES FRIDAY, APRIL 30, 2021

NOTE: Pursuant to the provisions of Governor Gavin Newsom's Executive Order N-29-20, dated March 17, 2020, the Dental Assisting Council (Council) of the Dental Board of California (Board) met on April 30, 2021, via teleconference/WebEx Events, and no public locations or teleconference locations were provided.

#### **Members Present:**

Melinda Cazares, RDA, Chair Jeri Fowler, CDA, RDAEF2, OA, Vice Chair Michele Jawad, RDA, M.A.ED Cara Miyasaki, RDA, RDHEF, MS Rosalinda Olague, RDA, BA Joanne Pacheco, RDH, MAOB Traci Reed-Espinoza, RDAEF2

#### **Members Absent:**

None

#### **Staff Present:**

Sarah Wallace, Assistant Executive Officer
Tina Vallery, Chief of Administration and Licensing
Emilia Zuloaga, Dental Assisting Program Manager
Wilbert Rumbaoa, Administrative Services Unit Manager
Pahoua Thao, Administrative Analyst
Tara Welch, Board Counsel, Attorney III, Department of Consumer Affairs (DCA)

#### Agenda Item 1: Call to Order/Roll Call/Establishment of a Quorum

The Chair, Ms. Melinda Cazares, called the meeting to order at 9:06 a.m.; seven members of the Council were present, and a quorum was established.

#### Agenda Item 2: Public Comment on Items Not on the Agenda

There were no public comments for items not on the agenda.

Agenda Item 3: Discussion and Possible Action on February 25, 2021 Meeting Minutes Ms. Emilia Zuloaga, Dental Assisting Program Manager, advised the Board that Board staff made technical and non-substantive changes to the meeting minutes following the posting of the meeting materials. The amended version was projected on the screen showing the changes that were made. Tara Welch, Board Counsel, proposed two revisions to correct the number and date of the Governor's Executive Order authorizing the meeting format.

DRAFT – Dental Assisting Council April 30, 2021 Meeting Minutes

Motion/Second/Call the Question (M/S/C) (Fowler/Olague) to approve the February 25, 2021 Dental Assisting Council Meeting Minutes as revised.

Ayes: Cazares, Fowler, Jawad, Miyasaki, Olague, Pacheco, Reed-Espinoza.

Nays: None.

Abstentions: None. Absent: None. Recusals: None.

The motion passed and the minutes were approved as revised. There were no public comments made on this item.

## <u>Agenda Item 4: Presentation Regarding Orthodontic Assistant Permit (OAP) Occupational Analysis and Examination Modifications</u>

Dr. Heidi Lincer, Ph.D., Chief, and Ms. Karen Okicich, M.A., Research Data Supervisor, from the DCA Office of Professional Examination Services (OPES), provided an overview of the occupational analysis report, which is available in the meeting materials. Based on the results of the occupational analysis for the OAP, OPES recommended the OAP written examination (exam) be modified to adjust exam content by increasing the number of items from 65 scoreable and no pretest questions, to 75 scoreable and 25 pretest questions, and increasing the time candidates have to take the exam from 90 minutes to 120 minutes. Additionally, since the number of candidates taking the OAP written exam has substantially increased over the last 10 years, OPES recommended increasing the frequency of form change to help maintain the integrity of the examination process.

Council members Miyasaki and Fowler asked questions of OPES regarding the development of the occupational analysis and the development of examination questions. Ms. Okicich provided answers.

The Council received public comment. Ms. Claudia Pohl, California Dental Assistants Association (CDAA), requested information regarding the administration cycle and the relationship between the increase in candidates with the increased frequency of the form change. Ms. Okicich responded that OPES works with the Board to determine a form of change that is appropriate for the number of candidates and how often testing occurs; however, details are not provided to ensure exam security.

### <u>Agenda Item 5: Update Regarding Registered Dental Assistant in Extended Functions</u> (RDAEF) Written Examination

Ms. Zuloaga provided background information, which is available in the meeting materials. Dr. Lincer and Ms. Okicich reported that a workshop, held in March, determined the competencies tested during the RDAEF clinical and practical exams could be met in educational training and assessed with a written exam. It was also determined that additional content should be included if the clinical and practical exams are eliminated and should be organized into content areas to address those requirements.

Since an occupational analysis of the RDAEF profession is due in fiscal year 2021-2022, OPES has begun conducting the analysis this year, which will coincide with the development of revisions to the RDAEF written exam and ensure content measures competencies required at initial licensure.

OPES anticipates the revised RDAEF written exam will be released concurrent with legislative changes expected to become effective in January 2022.

The Council received public comment. Ms. Melodi Randolph, California Association of Dental Assisting Teachers (CADAT), CDAA, and Dental Assisting Educator's Group (DAEG) representative, stated it would be interesting for OPES to include information on the comparison of practical exams from other boards across the United States in future presentations. Additionally, Dr. Molly Newlon, RDAEF Program Director, University of the Pacific, is concerned about students who are currently waiting to take the exam, and what will happen to them and their ability to become licensed because of the COVID-19 restrictions during the past year.

#### Agenda Item 6: Update on Dental Assisting Programs and Courses

Ms. Zuloaga provided the report, which is available in the meeting materials. There were no public comments made on this item.

#### Agenda Item 7: Update on Dental Assisting Examination Statistics

Ms. Zuloaga provided the report, which is available in the meeting materials. There were no public comments made on this item.

#### Agenda Item 8: Update on Dental Assisting Licensing Statistics

Ms. Zuloaga provided the report, which is available in the meeting materials. There were no public comments made on this item.

## Agenda Item 9: Discussion and Possible Action on Potential Amendments to Business and Professions Code Section 1750, Infection Control Course Requirements for Unlicensed Dental Assistants

Ms. Zuloaga provided the report, which is available in the meeting materials. Currently, Business and Professions Code section 1750, subdivision (c), requires the employer to ensure a dental assistant who has been in continuous employment for 120 days or more successfully completes a Board-approved eight-hour course in infection control within a year of employment.

The Council discussed whether the infection control course requirements for unlicensed dental assistants should be amended to increase consumer protection. The Council discussed the following four options to amend the statute to change the timeframe of when the employer of a dental assistant must ensure the dental assistant successfully completes a Board-approved eight-hour infection control course: 1) prior to performing any basic supportive dental procedures involving potential exposure to blood, saliva, or other potentially infectious materials; 2) within 30 days of employment; 3) within 90 days of employment; or 4) within six months of employment.

M/S/C (Fowler/Jawad) to recommend the Board consider a legislative proposal to amend Business and Professions Code Section 1750, subdivision (c), to specify the employer is responsible for ensuring a dental assistant has successfully completed a Board-approved eight-hour course in infection control prior to performing any basic supportive dental procedures involving potential exposure to blood, saliva, or other potentially infectious materials.

Ayes: Cazares, Fowler, Jawad, Miyasaki, Pacheco, Reed-Espinoza

Nays: None.

Abstentions: Olague.

Absent: None. Recusals: None.

The motion passed and the recommendation will be forwarded to the Dental Board of California for consideration. The Council received public comment. Ms. Pohl commented that she supported the recommendation. Ms. Randolph also commented that she supported the recommendation and urged moving the proposal forward as quickly as possible.

Ms. Sarah Wallace explained the legislative proposal would be brought to the Board for consideration at a future Board meeting. If the Board agrees with the proposal, it can submit it to the California State Legislature for inclusion in an omnibus bill or as part of the Board's next Sunset review report.

#### Agenda Item 10: Future Agenda Items

Council member Reed-Espinoza requested a future agenda item regarding the addition of local anesthetic to the scope of practice for RDAEFs.

#### Agenda Item 11: Adjournment

Chair Cazares adjourned the meeting at 10:58 a.m.



#### **DENTAL BOARD OF CALIFORNIA**

2005 Evergreen St., Suite 1550, Sacramento, CA 95815 P (916) 263-2300 | F (916) 263-2140 | www.dbc.ca.gov



#### MEMORANDUM

DATE	August 2, 2021
ТО	Members of the Dental Assisting Council
FROM	Anabel Olazaba, Educational Program & Licensing Coordinator Dental Board of California
SUBJECT	Agenda Item 4: Update on Dental Assisting Educational Program and Course Applications and Re-Evaluations

Table 1 identifies the total number of Dental Assisting (DA) Program and Course applications approved in fiscal years (FY) 2018/2019, 2019/2020, and 2020/2021.

	Table 1													
Т	Total Program and Course Applications Approved in Fiscal Years 2018-2021													
Fiscal Year	RDA Program	RDAEF Program	RDAEF- ITR	Radiation Safety	Coronal Polishing	Pit & Fissure Sealant	Ultrasonic Scaling	Infection Control	DSA Permit	OA Permit	Total			
2018/2019	2	1	0	7	3	2	0	6	4	5	30			
2019/2020	2	0	0	10	5	3	1	9	3	5	38			
2020/2021	0	0	0	9	14	10	2	10	2	7	54			

Table 2 identifies the number of Registered Dental Assistant (RDA) and RDA in Extended Functions (EF) Program site visits conducted in FY 2018/2019, 2019/2020, and 2020/2021.

	Table 2 Total RDA and RDAEF Site Visits in Fiscal Years 2018-2021													
Fiscal	RDA Pr	ograms	RDAEF F	Grand										
Year	•		Provisional	Full	Total									
2018/2019	0	2	0	1	3									
2019/2020	0	2	0	0	2									
2020/2021	0	0	0	0	0									

Table 3 identifies the DA Program and Course application status in FY 2018/2019, 2019/2020, and 2020/2021.

DA Progran	n anc	l Coi	ırsa	Δnn		ble :		ıs in l	Fiera	ıl Yes	are 2	018 <b>-</b> '	2021				
Program/Course		Approved		Approved			)enie	-	Cu Ap P	irriculi prove endin ite Vis	um ed-		In the Reviev			Peficie	ent
	2018/19	2019/20	2020/21			2020/21	2018/19	2019/20	2020/21	2018/19	2019/20	2020/21					
RDA Program	2	2	0	0	0	0	0	2	0	0	2	0	0	0	0		
RDAEF Program	1	0	0	0	0	0	0	0	0	0	0	0	0	0	0		
RDAEF-ITR	0	0	0	0	0	0	0	0	0	0	1	0	0	0	0		
Radiation Safety	7	10	9	0	0	0	0	0	0	0	0	5	1	2	1		
Coronal Polishing	3	5	14	0	0	0	0	0	0	0	0	1	0	0	5		
Pit & Fissure Sealant	2	3	10	0	0	0	0	0	0	0	0	1	0	0	2		
Ultrasonic Scaling	0	1	2	0	0	0	0	0	0	0	0	0	0	0	1		
Infection Control	6	9	10	0	0	0	0	0	0	0	0	3	0	0	5		
DSA Permit	3	4	2	0	0	0	0	0	0	0	1	0	0	0	0		
OA Permit	5	5	7	0	0	0	0	0	0	0	0	1	0	0	1		
Total Applications	30	38	54	0	0	0	0	2	0	0	4	11	1	2	15		

Table 4 provides the total number of approved DA Programs and Courses as of June 30, 2021.

	Table 4 Total Approved DA Program and Courses													
RDA Program	RDAEF Program	RDAEF- ITR	Radiation Safety	Coronal Polishing	Pit & Fissure Sealant	Ultrasonic Scaling	Infection Control	DSA Permit	OA Permit					
134	12	4	173	120	161	37	155	39	169					

Table 5 identifies approved DA Program and Course providers by name and type of program in FY 2020/2021.

Table 5 Approved DA Programs and Courses by Name in FY 2020/2021											
Program RDAEF ITR TR T											OA
High Desert Medical College - Lancaster	7/1/20					Х	X				
High Desert Medical College - Temecula	7/1/20					Х	X				
High Desert Medical College - Bakersfield	7/1/20					Х	X				
International Institute for Wellness	7/9/20				X	X					

Provider	Approval Date	RDA Program	RDAEF Program	RDAEF ITR	X-Ray	CP	P/F	SN	<u>၁</u>	DSA	OA
Evergreen Dental Institute	7/9/20								Х		
Accelerated Dental Assisting Academy	7/22/20					Х					
North Orange County - ROP	7/28/20								Х		
Dr. Anna Lu, DMD, APC, OMS	7/28/20									Х	
Kern High School District - ROP	7/30/20				Х				Х		
California Dental Educators	8/4/20				Х		Х				
Wayne I. Kodama Institute of Dental Assisting	8/17/20					Х	Х				
Brian Earl Steinhoff DDS	8/25/20										Х
Carole S. Randolph DDS	8/25/20										Х
Dental Assisting Institute	10/3/20						Х				
Dental Assisting Institute	1/22/21				Х				Х		
Wayne I. Kodama Institute of Dental Assisting	1/22/21								Х		
Dental Assisting Institute	2/1/21					Х					
Lollipop Pediatric Dentistry	2/22/21								Х		
Premier Orthodontics	2/22/21										Х
iEducation	3/3/21										Х
Michael M. Thurman DDS, MSD	3/3/21										Х
Wayne I. Kodama Institute of Dental Assisting	3/10/21				Х						
Contra Costa Medical Career College	3/10/21				X						
Lake Tahoe Community College	3/17/21						Х				
Lake Tahoe Community College	3/18/21					Х					
Lollipop Pediatric Dentistry	3/25/21							Х			
Contra Costa Medical Career College	3/30/21					Х	Х		Х		
California Dental Certifications	4/8/21					Х	Х				
Central California Dental Academy	4/8/21				Х						
California Dental Certifications	4/8/21				Х						
Embrace Smile Orthodontics	4/8/21										Х
Lollipop Pediatric Dentistry	4/9/21					X					
Eden Area Regional Occupational Program	4/12/21						X				
California Dental Certifications	4/28/21								X		
Eden Area Regional Occupational Program	5/11/21					X					
International Institute of Wellness	5/11/21										Х

Provider	Approval Date	RDA Program	RDAEF Program	RDAEF ITR	X-Ray	CP	P/F	US	IC	DSA	OA
iEducation	5/14/21				Х						
Gregory K. Rabitz DDS	5/27/21					Х					
Phillip Seim, DDS, Oral & Maxillofacial Surgery	5/27/21									Х	
OC Dental Academy	5/27/21								X		
California Dental Educators	5/27/27								X		
Foothill College Dental Assisting Program	6/21/21					Х					
California Dental Certifications	6/23/21							X			
PROGRAM/COURSE TOTALS		0	0	0	9	14	10	2	10	2	7
To	OTAL APPI	ROVA	LS = 5	54							

#### **Update Regarding Re-Evaluation of Dental Assisting Educational Programs** and Courses

The Board not only has the authority to approve, provisionally approve, or deny approval of any dental assisting educational program and course, it also has the authority to re-evaluate programs and courses approximately every seven years. In addition, programs and courses may be subject to re-evaluation and inspection by the Board at any time to review and investigate compliance with the Board's regulations. Re-evaluation may include a site visit or written documentation that ensures compliance with all regulations. The Board may withdraw approval at any time that it determines that a program or course does not meet the requirements established in regulation by the Board.

Re-evaluations were placed on hold due to COVID in 2020. Board staff have resumed RDA program re-evaluations.

Over the past year, the Board has received complaints alleging that some Boardapproved programs and courses are operating out of compliance and/or operating at locations that do not have Board-approval. In each of these cases, Board staff have worked with legal counsel to determine the appropriate resolution following an investigation into each specific compliance issue or complaint. In instances where the Board was notified that a Board-approved program or course was potentially operating out of compliance, the Board has issued notices of re-evaluation. In instances where a program or course location was operating and claiming to have Board-approval but does not, Cease and Desist Notices have been issued.

In addition to resuming RDA program re-evaluations and those programs and courses that are potentially operating out of compliance, Board staff have also begun re-evaluating all Registered Dental Assistant in Extended Functions (RDAEF) programs.

Agenda Item 4: Update on Dental Assisting Educational Program and Course Applications and Re-Evaluations **Dental Assisting Council Meeting** August 19, 2021



#### **DENTAL BOARD OF CALIFORNIA**

2005 Evergreen St., Suite 1550, Sacramento, CA 95815 P (916) 263-2300 | F (916) 263-2140 | www.dbc.ca.gov



#### MEMORANDUM

DATE	August 2, 2021
ТО	Members of the Dental Assisting Council
FROM	Laura Fisher, Associate Governmental Program Analyst Dental Board of California
SUBJECT	Agenda Item 5: Update on Dental Assisting Examination Statistics

#### Background:

The following table provides the examination statistics for candidates who took dental assisting examinations during the past three fiscal years (FYs).

	License Type	RDA	OA	DSA		RDAEF	
		Written	Written	Written	Clinical	Practical	Written
	Total 1st Time Candidates Tested	1,698	163	3	N/A	N/A	159
	1st Time Candidates Pass	1,310	84	2	N/A	N/A	136
	1st Time Candidates Pass %	77%	52%	67%	N/A	N/A	86%
	1st Time Candidates Fail	388	79	1	N/A	N/A	23
	1st Time Candidates Fail %	23%	48%	33%	N/A	N/A	14%
	Total Repeat Candidates Tested	868	187	2	N/A	N/A	29
FY	Repeat Candidates Pass	376	51	1	N/A	N/A	21
2020/21	Repeat Candidates Pass %	43%	27%	50%	N/A	N/A	72%
2020/21	Repeat Candidates Fail	492	136	1	N/A	N/A	8
	Repeat Candidates Fail %	57%	73%	50%	N/A	N/A	28%
	Total Candidates Tested	2,566	350	5	N/A	N/A	188
	Total Candidates Passed	1,686	135	3	N/A	N/A	157
	Total Candidates Pass %	66%	39%	60%	N/A	N/A	84%
	Total Candidates Failed	880	215	2	N/A	N/A	31
	Total Candidates Fail %	34%	61%	40%	N/A	N/A	16%
	Total 1st Time Candidates Tested	2,108	206	6	56	64	98
	1st Time Candidates Pass	1,412	105	6	29	35	73
	1st Time Candidates Pass %	67%	51%	100%	52%	55%	74%
	1st Time Candidates Fail	697	101	0	27	29	25
	1st Time Candidates Fail %	33%	49%	0%	48%	45%	26%
	Total Repeat Candidates Tested	1,469	174	N/A	24	21	55
FY	Repeat Candidates Pass	632	94	N/A	11	7	31
2019/20	Repeat Candidates Pass %	43%	54%	N/A	46%	33%	56%
2013/20	Repeat Candidates Fail	837	80	N/A	13	14	24
	Repeat Candidates Fail %	57%	46%	N/A	54%	67%	44%
	Total Candidates Tested	3,577	380	6	80	85	153
	Total Candidates Passed	2,044	199	6	40	42	104
	Total Candidates Pass %	57%	52%	100%	50%	49%	68%
	Total Candidates Failed	1,534	181	0	40	43	49
	Total Candidates Fail %	43%	48%	0%	50%	51%	32%

	Total 1st Time Candidates Tested	2,682	263	7	53	52	82
	1st Time Candidates Pass	1,609	155	6	37	40	53
	1st Time Candidates Pass %	60%	59%	86%	70%	77%	65%
	1st Time Candidates Fail	1,073	108	1	16	12	29
	1st Time Candidates Fail %	40%	41%	14%	30%	23%	35%
	Total Repeat Candidates Tested	1,357	307	3	22	21	57
FY	Repeat Candidates Pass	638	95	1	16	15	29
2018/19	Repeat Candidates Pass %	47%	31%	33%	73%	71%	51%
2010/13	Repeat Candidates Fail	719	212	2	6	6	28
	Repeat Candidates Fail %	53%	69%	67%	27%	29%	49%
	<b>Total Candidates Tested</b>	4,039	570	10	75	73	139
	Total Candidates Passed	2,247	250	7	53	55	82
	Total Candidates Pass %	56%	44%	70%	71%	75%	59%
	Total Candidates Failed	1,792	320	3	22	18	57
	Total Candidates Fail %	44%	56%	30%	29%	25%	41%

#### Action Requested:

Informational only. No action requested.

Program	Jul-20	Aug-20	Sep-20	Oct-20	Nov-20	Dec-20	Jan-21	Feb-21	Mar-21	Apr-21	May-21	Jun-21	Total
Allan Hancock College (508)	N/A	N/A	N/A	N/A	N/A	100%	100%	100%	86%	N/A	83%	N/A	89%
pass fail						1	1 0	3	6		5 1		16 2
American Career College - Anaheim (896)	50%	N/A	0%	100%	0%	0%	0%	100%	100%	33%	50%	N/A	39%
pass fail	1		<u>0</u>	0	1	2	3	0	0	1 2	1		7 11
American Career College - Long Beach (997)	100%	N/A	100%	N/A	N/A	100%	N/A	0%	100%	N/A	N/A	0%	67%
pass fail	0		0			0		<u>0</u> 1	0			<u>0</u>	2
American Career College - Los Angeles (867)	67%	100%	75%	100%	50%	N/A	0%	50%	75%	0%	0%	0%	56%
pass fail	1	0	3 1	0	2		0 1	1	3 1	0	2	2	15 12
American Career College - Ontario (905)	0%	67%	100%	50%	N/A	100%	N/A	100%	N/A	100%	N/A	100%	75%
pass fail	1	1	0	1		0		0		0		0	9
Anthem College - Sacramento (503)	N/A	N/A	N/A	N/A	N/A	N/A	N/A	N/A	N/A	N/A	N/A	N/A	0%
pass fail													0
Baldy View Regional Occupational Program (590)	N/A	N/A	N/A	0%	N/A	N/A	50%	0%	50%	0%	0%	50%	27%
pass fail				1			1	2	1	1	1	1	3 8
Blake Austin College (897)	100%	N/A	100%	100%	100%	100%	N/A	N/A	0%	100%	100%	N/A	93%
pass fail	0		0	0	0	0			<u>0</u>	0	0		13 1
Brightwood College - Bakersfield (884) pass	N/A	N/A	50%	0%	0%	N/A	50%	0%	50%	N/A	0%	0%	27%
fail			1	1	1		1	1	1		1	1	8
Brightwood College- Clovis (885)	N/A	N/A	100%	100%	N/A	N/A	0%	100%	50%	0%	33%	50%	50% 7
fail			0	0			1	0	1	2	2	1	7
Brightwood College - Modesto (499)/(890)  pass	50%	N/A	0%	N/A	0%	N/A	N/A	50%	50%	100%	50%	50%	46% 6
fail			1		1			1	1	0	1	1	7
Brightwood College - Palm Springs (901)  pass	100%	N/A	100%	N/A	N/A	N/A	N/A	50%	N/A	100%	100%	50%	73% 8
fail	0		0					2		0	0	1	3
Brightwood College - Riverside (898)  pass	100%	N/A	N/A	N/A	N/A	N/A	N/A	0%	N/A	100%	N/A	N/A	67% 2
fail	0							1		0			1
Brightwood College - Sacramento (888)  pass	N/A	N/A	N/A	N/A	N/A	100%	N/A	N/A	N/A	100%	N/A	N/A	100%
fail						0				0			0
Brightwood College - San Diego (899)	100%	N/A	N/A	N/A	100%	N/A	N/A	N/A	N/A	100%	N/A	N/A	100%
pass fail	0				0					0			0

YTD	YTD
First	Repeat
Time	Testers
Testers	
88%	100%
14	1
2	0
67%	38%
2	3
1	5
100%	0%
1	0
0	2
50%	25%
2	2
2	6
100%	0%
4	0
0	0
0%	0%
0	0
0	0
0%	27%
0	3
0	7
83%	0%
5	0
1	0
100%	0%
2	0
0	5
67%	25%
2	2
1	6
100%	43%
2	3
0	4
60%	67%
3	2
2	1
100%	0%
1	0
0	1
100%	0%
1	0
0	0
0%	100%
0	1
0	0

Brightwood College - Stockton (611)	N/A	N/A	N/A	100%	100%	N/A	N/A	N/A	100%	N/A	N/A	N/A	100%
pass fail				0	0				0				4 0
Brightwood College - Vista (900)	0%	0%	100%	100%	100%	100%	N/A	N/A	N/A	N/A	N/A	N/A	67%
pass fail		0	0	0	0	0							2
Butte County Regional Occupational Program (605)	N/A	N/A	N/A	100%	100%	100%	100%	N/A	100%	100%	100%	N/A	100%
pass fail				8	0	5	1 0		0	0	2		19 0
Cabrillo College (001)	N/A	N/A	N/A	N/A	100%	N/A	N/A	N/A	N/A	N/A	N/A	N/A	100%
pass fail					0								0
California College of Vocational Careers (878)	N/A	N/A	N/A	N/A	N/A	N/A	N/A	N/A	N/A	N/A	100%	N/A	100%
pass fail											0		0
California Dental Certifications (993)	N/A	N/A	N/A	N/A	N/A	N/A	N/A	N/A	100%	N/A	N/A	N/A	100%
pass fail									0				0
Carrington College - Antioch (886)	N/A	N/A	100%	100%	N/A	N/A	100%	N/A	N/A	N/A	N/A	N/A	100%
pass fail			0	0			0						0
Carrington College - Citrus Heights (882)	N/A	100%	100%	100%	100%	100%	N/A	75%	80%	100%	33%	100%	87%
pass fail		0	0	0	0	0		<u>3</u>	1	5 0	2	0	26 4
Carrington College - Emeryville (904)	N/A	N/A	N/A	100%	N/A	N/A	N/A	N/A	N/A	100%	N/A	N/A	100%
pass fail				0						0			0
Carrington College - Pleasant Hill (868)	100%	50%	50%	100%	50%	100%	33%	25%	33%	43%	50%	0%	47%
pass fail	0	1	1	0	2	0	2	3	2	3 4	2	1	16 18
Carrington College - Pomona (908)	N/A	N/A	100%	N/A	N/A	N/A	N/A	N/A	N/A	N/A	N/A	N/A	100%
pass fail			0										0
Carrington College - Sacramento (436)	91%	80%	70%	67%	100%	100%	83%	57%	67%	80%	71%	50%	75%
pass fail		1	7	2	5 0	0	5 1	3	2	1	5 2	3	56 19
Carrington College - San Jose (876)	100%	N/A	50%	100%	0%	100%	N/A	100%	100%	75%	25%	40%	67%
pass fail			1	0	1	0		0	0	3 1	3	3	18 9
Carrington College - San Leandro (609)	100%	83%	100%	75%	67%	100%	0%	33%	67%	50%	N/A	50%	64%
pass fail		5 1	0	3 1	2	0	3	2	2 1	1		1	21 12
Carrington College- Stockton (902)	75%	100%	0%	N/A	100%	0%	100%	100%	N/A	N/A	0%	71%	64%
pass fail		0	0 1		0	3	0	0			2	5 2	16 9
Cerritos Community College (511)	N/A	N/A	N/A	N/A	N/A	N/A	N/A	100%	100%	100%	100%	N/A	100%
pass fail								0	3 0	0	4 0		13 0
Idii								J	J	U			

Pass   fail	1 0 0 11 1 1 0 1 1 1 1 1 1 1 1 1 1 1 1	1 0 100% 1 0 100% 1 0 N/A	50% 1 1 N/A	N/A N/A	100% 1 0 N/A	0% 0 1 N/A	100% 1 0 N/A	2 0 50% 1 1 N/A	100% 1 0 100% 5	2 0 0% 0 1 60%	100% 1 0 33%	100% 2 0 0%	5 0 71% 10 4 69%
Charter College - Canyon Country (401)   1009   pass   1	1 0 0 11 1 1 0 1 1 1 1 1 1 1 1 1 1 1 1	100% 1 0 100% 1 0 0	1 1 N/A	N/A	1 0	0	1 0	50% 1 1	1 0 100%	0% 0 1 60%	1 0 33%	2 0 0%	71% 10 4
pass   1	1 0 0 11 1 1 0 1 1 1 1 1 1 1 1 1 1 1 1	1 0 100% 1 0 0	1 1 N/A	N/A	1 0	0	1 0	1	1 0 100%	0 1 60%	1 0 33%	2 0 0%	10
Tail   0   100°   100	00 10 11 1 1 1 1 1 1 1 1 1 1 1 1 1 1 1	0 100% 1 0	1 N/A		0	1	0	1	100%	60%	33%	0	4
1000   1000	0% 11 1 0 /A 1	1 0	N/A						100%	60%	33%	0%	
pass   1	1 0 /A I	1 0			N/A	N/A	N/A	N/A					69%
fail   0   N/A	0 1 A/	0	N/A	NIA					5	3	1	0	
N/A   Pass   Fail   College of Alameda (506)   Pass   1   Fail   0	/A 1		N/A	NI/A									11
Pass   Fail		N/A	N/A	NI/A					0	2	2	1	5
Tail	0% 1			N/A	N/A	N/A	N/A	N/A	N/A	N/A	100%	100%	100%
College of Alameda (506)         1000           pass         1           fail         0	0% 1										1	2	3
	1   %0										0	0	0
fail 0		N/A	N/A	0%	N/A	100%	N/A	N/A	100%	N/A	N/A	25%	86%
				0		2			3			1	6
College of Marin (523)				1		0			0			3	1
	/A 5	50%	N/A	N/A	100%	100%	100%	100%	0%	100%	50%	N/A	79%
pass		1			1	1	1	4	0	2	1		11
fail		1			0	0	0	0	1	0	1		3
College of San Mateo (536)	/A   1	N/A	100%	N/A	N/A	N/A	0%	100%	N/A	100%	67%	100%	83%
pass			0				0	0		2	2	0	10 2
fail							1			0			
College of the Redwoods (838)	/A 1	100%	100%	100%	67%	N/A	N/A	100%	100%	100%	N/A	N/A	91%
pass		0	1	2	2			0	1	1			10
fail			0	0	1				0	0			1
Concorde Career College - Garden Grove (425)	0%	N/A	100%	100%	0%	33%	100%	100%	100%	0%	0%	25%	61%
			3 0	1 0	0	1 2	2	0	0	0 1	2	3	14 9
Concorde Career College - North Hollywood (435) 509	)% 10	100%	N/A	0%	0%	N/A	N/A	33%	100%	0%	N/A	0%	31%
pass         1           fail         1		0		0 1	2			2	0	2		0 1	4 9
			750/			22/	4000/				00/		
Concorde Career College- San Bernardino (430)	0%	0%	75%	67%	50%	0%	100%	100%	50%	N/A	0%	67%	59%
	1	1	3 1	2	1	2	1 0	0	3		0	<u>2</u> 1	17 12
										000/			
Concorde Career College - San Diego (421)		75%	100%	67%	0%	50%	N/A	100%	80%	83%	0%	83%	70%
pass         0           fail         1		1	0	2 1	0	1	-	5 0	4 1	5 1	3	5 1	26 11
		N/A	N/A	N/A	N/A	N/A	N/A	N/A	N/A	N/A	100%	N/A	100%
· ,	/A   1	IN/A	IN/A	IN/A	IN/A	IN/A	IN/A	IN/A	IN/A	IN/A	100 /6	IN/A	
pass fail											0		0
Cypress College (518)	/Δ 1	100%	N/A	100%	N/A	100%	N/A	N/A	0%	N/A	100%	N/A	83%
	"	1	14/7	10070	11/7		14/13	11/7		11/7		19/73	
pass fail		0		0		0			1		0		5 1
Diablo Valley College - Pleasant Hill (516)	/Δ	N/A	N/A	100%	100%	N/A	100%	N/A	100%	100%	100%	N/A	100%
	,,,	14/7-1	14//		10070	I W/A		IVA				IV/A	
pass fail				6 0	0		0		0	0	0		13 0
Eden Area Regional Occupational Program (608)	/Δ	N/A	N/A	N/A	100%	N/A	N/A	N/A	N/A	100%	N/A	N/A	100%
	//\	11//	TN//A	IN/A		IN/A	IN/A	IN/A	IN/A		IN/A	TV/A	
pass fail					0					0			3 0

4 0 0 0 75% 75% 3 3 1 1 1 100% 0% 3 0 0 0 75% 33% 3 1 1 2 100% 0% 8 0 0 2 88% 67% 7 2 1 1 100% 0% 3 0 0 0 0 86% 29% 6 2 1 5 67% 0% 2 0 1 4 4 75% 40% 6 2
75% 75% 3 3 1 1 1 1 1 1 1 1 1 1 1 1 1 1 1 1 1
3 3 1 1 1 67% 50% 8 1 4 1 1 1 1 1 1 1 1 1 1 1 1 1 1 1 1 1
1 1 67% 50% 8 1 4 1 100% 0% 3 0 0 75% 33% 3 1 1 2 100% 0% 8 0 2 88% 67% 7 2 1 1 100% 0% 3 0 0 86% 29% 6 2 1 5 67% 0% 2 0 1 4 75% 40% 6 2
67% 50%  8     1 4     1 100% 0%  3     0 0     0 75% 33%  3     1 1     2 100% 0%  8     0 2 88% 67%  7     2 1     1 100% 0%  3     0 0     0 86% 29%  6     2 1     5 67% 0%  2     0 1     4 75% 40%  6     2
8 1 4 1 100% 0% 3 0 0 75% 33% 3 1 1 2 100% 0% 8 0 2 88% 67% 7 2 1 1 100% 0% 3 0 0 86% 29% 6 2 1 5 67% 0% 2 0 1 4 75% 40% 6 2
4 1 100% 0% 3 0 0 75% 33% 3 1 1 00% 0% 8 0 2 88% 67% 7 2 1 1 100% 0% 3 0 0 86% 29% 6 2 1 5 67% 0% 2 0 1 4 75% 40% 6 2
3 0 0 0 75% 33% 3 1 1 2 100% 0% 8 0 0 2 88% 67% 7 2 1 1 100% 0% 3 0 0 0 86% 29% 6 2 1 5 67% 0% 2 0 1 4 4 75% 40% 6 2
0 0 75% 33% 3 1 1 2 100% 0% 8 0 0 2 88% 67% 7 2 1 1 100% 0% 3 0 0 0 86% 29% 6 2 1 5 67% 0% 2 0 1 4 75% 40% 6 2
75% 33% 3 1 1 2 100% 0% 8 0 0 2 88% 67% 7 2 1 1 100% 0% 3 0 0 0 86% 29% 6 2 1 5 67% 0% 2 0 1 4 75% 40% 6 2
3 1 1 2 100% 0% 8 0 0 2 88% 67% 7 2 1 1 100% 0% 3 0 0 0 86% 29% 6 2 1 5 67% 0% 2 0 1 4 75% 40% 6 2
1 2 100% 0% 8 0 0 2 88% 67% 7 2 1 1 100% 0% 3 0 0 0 86% 29% 6 2 1 5 67% 0% 2 0 1 4 75% 40% 6 2
100% 0%  8 0 0 2  88% 67%  7 2 1 1  100% 0%  3 0 0 0  86% 29%  6 2 1 5  67% 0%  2 0 1 4  75% 40%  6 2
8 0 2 88% 67% 7 2 1 1 1 100% 0% 3 0 0 0 86% 29% 6 2 1 5 67% 0% 2 0 1 4 4 75% 40% 6 2
0 2 88% 67% 7 2 1 100% 0% 3 0 0 86% 29% 6 2 1 5 67% 0% 2 0 1 4 75% 40% 6 2
88% 67%  7
1 1 100% 0% 3 0 0 86% 29% 6 2 5 1 567% 0% 2 0 1 4 75% 40% 6 2
100% 0% 3 0 0 0 86% 29% 6 2 1 5 67% 0% 2 0 1 4 75% 40% 6 2
3 0 0 0 86% 29% 6 2 1 567% 0% 2 0 1 4 75% 40% 6 2
0 0 86% 29% 6 2 1 5 67% 0% 2 0 1 4 75% 40% 6 2
86% 29% 6 2 1 5 67% 0% 2 0 1 4 75% 40% 6 2
6 2 1 5 67% 0% 2 0 1 4 75% 40%
1 5 67% 0% 2 0 1 4 75% 40% 6 2
67% 0% 2 0 1 4 75% 40% 6 2
2 0 1 4 75% 40%
1 4 75% 40% 6 2
75% 40% 6 2
6 2
2 3
80% 60%
16 3
4 2
100% 0%
1 0 0 0
100% 0%
1 0 0 1
100% 100%
5 1
5 1 0 0
5 1

Everest College - Alhambra (406)	100%	N/A	N/A	N/A	N/A	50%	N/A	N/A	N/A	N/A	0%	N/A	50%
pass	1					1					0		2
fail	0					1					1		2
Everest College - Anaheim (403)/(600)	N/A	N/A	0%	0%	N/A	N/A	N/A	N/A	N/A	N/A	N/A	N/A	0%
pass			0	0									0
fail			1	1									2
Everest College - City of Industry (875)	N/A	N/A	100%	N/A	N/A	N/A	N/A	N/A	N/A	N/A	100%	N/A	100%
pass			1								1		2
fail			0								0		0
Everest College - Gardena (870)	100%	N/A	N/A	N/A	N/A	N/A	N/A	N/A	N/A	N/A	N/A	N/A	100%
pass	1												1
fail	0												0
Everest College - Los Angeles (410)	100%	N/A	N/A	N/A	N/A	N/A	N/A	N/A	100%	100%	100%	N/A	100%
pass	1								1	1	1		4
fail	0								0	0	0		0
Everest College - Ontario (501)	0%	100%	0%	N/A	50%	N/A	N/A	N/A	100%	N/A	100%	N/A	57%
pass fail	<u>0</u>	0	0		1				0		0		3
			1		•								
Everest College - Reseda (404)	N/A	N/A	100%	100%	N/A	N/A	N/A	N/A	100%	N/A	50%	100%	86%
pass fail			0	0					0		1	0	6
	NI/A	NI/A			NI/A	NI/A	NI/A	NI/A		00/			
Everest College - San Bernardino (881)	N/A	N/A	N/A	N/A	N/A	N/A	N/A	N/A	N/A	0%	N/A	N/A	0%
pass fail										1			0 1
Everest College - San Francisco (407)	0%	100%	N/A	100%	N/A	N/A	N/A	100%	N/A	N/A	N/A	N/A	80%
			IN/A		IN/A	IN/A	IN/A		IN/A	IN/A	IN/A	IN/A	
pass fail	<u>0</u> 1	0		0				0					<u>4</u> 1
Everest College - San Jose (408)	100%	N/A	N/A	N/A	N/A	N/A	N/A	100%	100%	100%	N/A	100%	100%
		14/74	14// (	14// (	14// (	14// (	14// (	1	1		14// (	1	
pass fail	0							0	0	0		0	6 0
Everest College - W Los Angeles (874)	N/A	N/A	100%	N/A	N/A	N/A	N/A	N/A	N/A	N/A	N/A	N/A	100%
	1471	1471	1	1071		1071	1.07		1471		1471		1
pass fail			0										0
FADE Institute, Inc. (999)	N/A	100%	N/A	N/A	N/A	N/A	N/A	N/A	N/A	N/A	50%	N/A	80%
pass		3							·		1		4
fail		0									1		1
Foothill Community College (517)	N/A	N/A	100%	100%	100%	100%	100%	100%	100%	100%	100%	100%	100%
pass			1	1	2	3	2	1	1	3	1	1	16
fail			0	0	0	0	0	0	0	0	0	0	0
Galen College - Modesto (497)	N/A	N/A	N/A	N/A	N/A	N/A	N/A	N/A	100%	100%	N/A	N/A	100%
pass									1	1			2
fail									0	0			0
Galen College - Fresno (413)	N/A	N/A	N/A	N/A	100%	N/A	100%	N/A	N/A	N/A	N/A	N/A	100%
pass					1		1						2
fail					0		0						0
Grossmont Community College - El Cajon (519)	100%	100%	100%	100%	100%	100%	N/A	N/A	50%	100%	60%	50%	83%
pass	3	2	3	2	3	2			1	4	3	2	25
	_			. –		_							

0         0           0         0           0         0           0         0           0         0           1         0           0         0           0         0           0         0           100%         0%           3         0           0         0           100%         0%           2         0           0         0           1         0           0%         0%           0         0           1         0           0         0           1         0           0         0           0         0           0         0           0         0           0         0           0         0           0         0           0         0           0         0           0         0           0         0           1         0           1         0           1         0           0 <td< th=""><th>0%</th><th>0%</th></td<>	0%	0%
0%         0%           0         0           0         0           100%         0%           1         0           0         0           0         0           0         0           100%         0%           3         0           0         0           100%         0%           2         0           0         0           3         0           1         0           0%         0%           2         0           0         0           1         0           0         0           0         0           0         0           0         0           0         0           0         0           0         0           0         0           0         0           0         0           0         0           1         0           1         0           1         0           0         0           1		
0 0 0 0 1 100% 0% 2 0 0 0 1 100% 0% 0% 0 0 0 1 100% 0% 0 0 0 0	0	1
0         0           100%         0%           1         0           0         0           0         0           0         0           100%         0%           3         0           0         0           100%         0%           2         0           0         0           1         0           0%         0%           2         0           0         0           1         0           0         0           1         0           0         0           0         0           0         0           0         0           0         0           0         0           1         0           1         0           1         0           1         0           0         0           100%         0%           2         0           0         0           100%         0%           2         0           0		
100%         0%           1         0           0         0           0         0           0         0           0         0           100%         0%           3         0           0         0           100%         0%           2         0           0         0           0         0           0         0           1         0           0         0           1         0           0         0           1         0           0         0           0         0           0         0           0         0           0         0           0         0           0         0           0         0           1         0           1         0           1         0           0         0           1         0           0         0           1         0           0         0           1         <		
0         0           0%         0%           0         0           0         0           100%         0%           3         0           0         0           100%         0%           2         0           0         0           1         0           0%         0%           0         0           1         0           0         0           1         0           0         0           0         0           0         0           0         0           0         0           0         0           0         0           0         0           0         0           0         0           0         0           1         0           1         0           0         0           100%         0%           2         0           100%         0%           1         0           0         0           1		
0         0           0%         0%           0         0           0         0           100%         0%           3         0           0         0           100%         0%           2         0           0         0           1         0           0%         0%           0         0           1         0           0         0           1         0           0         0           0         0           0         0           0         0           0         0           0         0           0         0           0         0           0         0           0         0           0         0           1         0           1         0           0         0           100%         0%           2         0           100%         0%           1         0           0         0           1	1	0
0 0 0 0 1 100% 0% 2 0 0 0 0 100% 0% 0% 0 0 0 0 0 0 0 0 0 0		
0         0           100%         0%           3         0           0         0           100%         0%           2         0           0         0           75%         0%           3         0           1         0           0%         0%           2         0           0         0           100%         0%           4         0           0         0           0         0           0         0           0         0           1         0           1         0           1         0           0         0           100%         0%           2         0           0         0           100%         0%           2         0           100%         0%           1         0           0         0           100%         0%           1         0           0         0           0           0	0%	0%
100%         0%           3         0           0         0           100%         0%           2         0           0         0           75%         0%           3         0           1         0           0%         0%           0         0           1         0           0         0           1         0           0         0           0         0           0         0           0         0           0         0           0         0           1         0           1         0           0         0           100%         0%           2         0           0         0           100%         0%           1         0           0         0           1         0           0         0           1         0           0         0           1         0           0         0           1		
3 0 0 0 100% 0% 2 0 0 0 100% 0% 0% 0 0 0 0 1 100% 0% 0% 0 0 0 0	0	0
0 0 100% 0% 2 0 0 0 75% 0% 3 0 1 0 0% 0% 0 0 0 1 1100% 0% 2 0 0 0 1100% 0% 4 0 0 0 0 0 0 0 0 0 0 0 1 0 0 0 0 0 0 0 0		
100%         0%           2         0           0         0           75%         0%           3         0           1         0           0%         0%           0         0           0         0           1         00%           2         0           0         0           1         0           0         0           0         0           0         0           1         0           1         0           1         0           0         0           1         0           0         0           1         0           0         0           1         0           0         0           1         0           0         0           1         0           0         0           1         0           0         0           1         0           0         0           1         0           0 <t< td=""><td></td><td></td></t<>		
2 0 0 0 75% 0% 3 0 1 0 0 0 0 1 0 0 0 0 0 0 0 0 0 0 0 0		
0 0 75% 0% 3 0 1 0 0% 0% 0 0 0 1 100% 0% 2 0 0 100% 0% 4 0 0 0 0 0 0 0 0 0 0 0 0 0 0 0 0 0 0 0		
75% 0% 3 0 1 0 0% 0% 0 0 0 1 100% 0% 2 0 0 100% 0% 4 0 0 0 0 0 0 0 0 0 0 0 0 100% 0% 1 0 0 100% 0% 9 0 0 100% 0% 2 0 0 100% 0% 1 0 0 100% 0% 1 0 0 100% 0% 1 0 0 100% 0% 2 0 0 100% 0% 1 0 0 100% 0% 7 3		
1 0 0% 0% 0 0 0 1 100% 0% 2 0 0 0 100% 0% 4 0 0 0 0 0 0 0 0 0 0 0 50% 0% 1 0 1 0 100% 0% 9 0 0 0 100% 0% 2 0 100% 0% 1 0 0 0 100% 0% 7 3		
0% 0% 0% 0 0 0 0 1 100% 0% 0% 0 0 0 0 0	3	0
0 0 0 1 1 1 1 1 1 1 1 1 1 1 1 1 1 1 1 1	1	0
0 1 100% 0% 2 0 0 100% 0% 4 0 0 0 0 0 0 0 0 0 0 0 0 50% 0% 1 0 0 100% 0% 9 0 0 100% 0% 2 0 0 100% 0% 1 0 0 100% 0% 1 0 0 70% 60% 7 3	0%	
100% 0% 2 0 0 0 100% 0% 4 0 0 0 0 0 0 0 0 0 0 0 50% 0% 1 0 1 0 100% 0% 9 0 0 0 100% 0% 2 0 0 0 100% 0% 1 0 0 0 70% 60% 7 3		
2 0 0 0 100% 0% 4 0 0 0 0 0 0 0 0 0 0 0 0 0 0 0 0	0	1
0 0 100% 0% 4 0 0 0 0% 0% 0 0 0 0 50% 0% 1 0 100% 0% 9 0 0 0 100% 0% 2 0 0 0 100% 0% 1 0 0 0 70% 60% 7 3		
100% 0% 4 0 0 0 0 0 0% 0% 0 0 0 0 0 0 50% 0% 1 0 1 0 100% 0% 9 0 0 100% 0% 2 0 0 0 100% 0% 1 0 0 0 70% 60% 7 3		
4 0 0 0 0 0 0 0 0 0 0 0 0 0 0 0 0 0 0 0		
0 0 0 0 0 0 0 0 0 0 0 0 0 0 0 0 0 0 0		
0% 0% 0% 0 0 0 0 0 0 0 0 0 0 0 0 0 0 0		
0 0 50% 0% 1 0 1 0 100% 0% 9 0 0 0 100% 0% 2 0 0 0 100% 0% 1 0 0 0 70% 60% 7 3		
0 0 50% 0% 1 0 1 0 100% 0% 9 0 0 0 100% 0% 2 0 0 0 100% 0% 1 0 0 0 70% 60% 7 3	0	0
1 0 1 0 0 100% 0% 9 0 0 0 100% 0% 2 0 0 0 100% 0% 1 0 0 0 70% 60%		
1 0 100% 0% 9 0 0 0 100% 0% 2 0 100% 0% 1 0 0 70% 60% 7 3	50%	
100% 0%  9 0 0 0 100% 0%  2 0 0 0 100% 0%  1 0 0 70% 60%  7 3		
9 0 0 100% 0% 2 0 0 100% 0% 1 0 0 0 70% 60% 7 3		
0 0 100% 0% 2 0 0 0 100% 0% 1 0 0 70% 60% 7 3		
100% 0% 2 0 0 0 100% 0% 1 0 0 70% 60% 7 3		
0 0 100% 0% 1 0 0 0 70% 60% 7 3		
0 0 100% 0% 1 0 0 0 70% 60% 7 3	2	0
1 0 0 0 70% 60% 7 3	0	0
0 0 70% 60% 7 3	100%	0%
70% 60% 7 3		
7 3		
	3	2

Pass   Fall	Grossmont Health Occupations - Santee (610)		N/A	N/A	N/A	N/A	100%	N/A	N/A	80%	N/A	N/A	N/A	N/A	88%
Mace															
Read Callage - Concord (891)   1			N/A	N/A	N/A	N/A		N/A	N/A	·	N/A	N/A	100%	0%	
Marie   Mari	1 1											,			
Part   Final   College - Hayward (889)													0	1	1
Family   College   Hayward (889)	Heald College - Concord (891)	1	100%	N/A	N/A	N/A	N/A	N/A	N/A	N/A	N/A	N/A	N/A	N/A	100%
Main Institute - Merced (928)   Main Institute - Merced (928															
Pass   Fall				NI/A	NI/A	0%	N/A	0%	100%	NI/A	N/A	N/A	100%	0%	
Meald College - Stockton (887)			IN/A	N/A	IN/A		IN/A			IN/A	IN/A	IN/A			
Pass   Fail															
Howard Healthcare Academy (986)	Heald College - Stockton (887)		N/A	N/A	100%	N/A	100%	N/A	100%						
NA   NA   NA   100%   NA   100%   NA   100%   0.0%   0.0%   100%   100%   NA   NA   0.0%							1								
Pass   Fail															
Intercoast College - El Cejon (883)			N/A	N/A		N/A							N/A	N/A	
Pass   Fall   N/A   N/															
Pass   Fall   N/A   N/	Intercoast College - El Cajon (883)		N/A	N/A	N/A	N/A	0%	N/A	0%						
Mod-Help Training School (441)		ass					0								0
Pass   Fail		fail					1								1
Milar Institute - Merced (928)	Med-Help Training School (441)		N/A	N/A	N/A	N/A	100%	N/A	100%						
Milan Institute - Merced (928)    N/A   0%   67%   N/A   50%   0%   N/A   33%   67%   25%   50%   33%   41%							1								
Pass   1   1   0   1   2   1   1   3   11   1   1   1   1   2   1   3   11   5   16   16   10   1   1   1   1   1   1   2   1   3   11   5   16   16   10   10   1   1   1   1   1   1   2   1   3   11   5   16   16   10   10   10   10   10   10			N/A	0%	67%	N/A		0%	N/A	33%	67%	25%	50%	38%	
Fail	· ·		14//			14//	1		1477						
Pass   2							1								
Milan Institute - Visalia (907)	Milan Institute - Palm Desert/Indio (906)	1	100%	N/A	50%	100%	N/A	N/A	60%	100%	50%	67%	100%	0%	67%
Milan Institute - Visalia (907)															
Pass   Fail				1000/			00/	N1/A							
Fail			N/A					N/A						N/A	
Pass   Fail							1								
Moreno Valley College (903)	Monterey Peninsula College (527)		N/A	N/A	N/A	N/A	N/A	N/A	100%	100%	50%	100%	60%	0%	62%
Moreno Valley College (903)  N/A 100% N/A 100% N/A 100% N/A 100% N/A N/A 100% N/A N/A 100% 1% 100%  pass fail 0															
Pass   1															
Mt. Diablo Adult Education (500)			N/A		N/A	N/A		N/A		N/A	N/A	N/A			
Mt. Diablo Adult Education (500)    N/A   N/A														•	
Pass   Fail			N/A		N/A	100%		N/A		N/A	100%	100%			
Fail															
Pass   2   2   1   1   0   1   1   9   1   1   0   0   2   2   1   1   0   0   0   0   0   0   0   0															
fail         0         0         0         0         1         1         0         0         2           North-West College - Pomona (420)         100%         N/A	North Orange County Regional Occupational Program (495)	1	100%	100%	100%	100%	N/A	N/A	N/A	50%	N/A	0%	100%	100%	82%
North-West College - Pomona (420)  100% N/A N/A N/A 100% N/A															
pass 1 1 2 2							1000/	NI/A	NI/A		NI/A				
				IN/A	IV/A	IN/A		IN/A	IV/A	IN/A	IN/A	IN/A	IV/A	IN/A	
tail U		fail	0				0								0

80%	0%
4	0
1	0
50%	0%
1	0
0%	0%
0	0
0	0
100%	0%
2	0
0	1
0%	0%
0	0
50%	50%
2	1
0%	0%
0%	0%
0	0
0%	0%
0	0
0	0
43%	33%
6 8	2 4
62%	67%
8	2
5	1
83%	0%
5	0
1	0
55%	100%
6 5	0
100%	0%
6	0
0	0
100%	0%
7	0
0 50%	0 67%
1	2 1
0%	0%
0	0
0	0

North-West College - West Covina (419)	N/A	N/A	100%	N/A	100%	N/A	100%	N/A	N/A	N/A	100%	33%	71%
pa •	ss ail		1		1 0		1 0				1 0	1 2	5 2
Orange Coast College - Costa Mesa (528)	N/A	A 100%		100%	100%	N/A	N/A	N/A	0%	0%	33%	N/A	64%
pa		2	IN/A	2	4	IN/A	IN/A	IN/A	0	0 70	1	IN/A	9
	ail	0		0	0				1	2	2		5
Palomar College - San Marcos (721)	N/A	N/A	100%	N/A	N/A	100%	100%	N/A	100%	100%	100%	100%	100%
pa •	ss ail		0			0	0		0	0	3	0	13 0
Pasadena City College (529)	N/A	A N/A	0%	100%	N/A	100%	100%	100%	100%	100%	100%	0%	78%
ра	_		0	1		1	1	1	1	1	1	0	7
Pima Medical Institute - Chula Vista (871)	0%	100%	75%	80%	100%	0 N/A	0	0	100%	67%	100%	50%	65%
pa		100%	3	4	10070	IN/A	0	0 70	3	2	10070	2	17
	ail 2	0	1	1	0		1	1	0	1	0	2	9
Pima Medical Institute - San Marcos (1004)	100	% 50%	100%	N/A	100%	100%	N/A	N/A	100%	N/A	N/A	100%	91%
pa f	il 0	1	0		0	0	-		0			0	10
Reedley College (530)	N/A		N/A	67%	100%	67%	100%	67%	N/A	N/A	100%	67%	76%
pa		0		2	4	2	3	2			1	2	16
f	ail	1		1	0	1	0	1			0	1	5
Riverside County Office of Education - Indio (921)	0%	N/A	100%	N/A	100%	N/A	N/A	N/A	N/A	N/A	N/A	100%	80%
pa f	ss 0		0		0							0	1
Riverside County Regional Occupational Program (498)	N/A	A 67%	50%	100%	N/A	100%	N/A	N/A	N/A	100%	50%	0%	67%
ра		2	1	3		1				2	1	0	10
Sacramento City College (532)	ail N/A	1 N/A	N/A	0 N/A	N/A	0 N/A	N/A	N/A	N/A	0 N/A	1 N/A	2 N/A	5 0%
pa		11/71	14/71	14/7 (	14/7 (	14/7 (	14// (	14// (	14/7 (	14/7 (	14// (	14/7 (	0
f	ail												0
San Bernardino County Regional Occupational Program - Hesperia (454)	N/A	N/A	100%	100%	N/A	100%	100%	50%	67%	100%	67%	0%	72%
pa f	ss ail		0	0		0	0	1	2	0	1	1	13 5
San Diego Mesa College (533)	N/A	N/A	N/A	N/A	N/A	N/A	N/A	N/A	100%	100%	100%	N/A	100%
ра									2	2	1		5
San Joaquin Valley College - Bakersfield (601)	100°	% 50%	100%	N/A	50%	100%	N/A	50%	0	100%	50%	67%	0 67%
pa		1	1	10,71	1	4	14,7 (	1	0	1	2	2	14
	ail 0	1	0		1	0		1	1	0	2	1	7
San Joaquin Valley College - Fresno (602)	100			100%	0%	N/A	N/A	100%	83%	80%	40%	75%	78%
pa f	ss 2	6	1 1	0	1			0	10	1	3	3 1	31 9
San Joaquin Valley College - Hesperia (998)	N/A			100%	75%	N/A	100%	100%	N/A	100%	100%	100%	96%
ра		3	5	5	3		2	1		2	1	1	23
	ail	0	0	0	1		0	0		0	0	0	1
San Joaquin Valley College - Temecula (919)	0%	N/A	67%	90%	100%	75%	50%	100%	100%	100%	71%	67%	84%
pa	ss 0		1	9	6	3 1	1	0	0	7	5 2	1	42 8

75%	0%
3	0
1	1
0%	20%
0 1	4
100%	100%
9	1
0	0
83%	0%
1	0
67%	0%
8	0
4	1
100%	0%
4	0
0	0
80%	0%
2	0
100%	0%
1	0
0	0
60%	0%
3	0
2	1
0%	0%
0	0
62%	100%
8	2
5	0
100%	100%
4	1
60%	0%
6 4	0 1
78%	60%
18	3
5	2
100%	100%
6	1
0	0
95%	40%
20 1	3
	3

San Joaquin Valley College - Visalia (446)	N/A	N/A	100%	75%	0%	100%	N/A	100%	N/A	100%	50%	0%	69%
pass			1	3	0	1		1		2	1	0	9
fail			0	1	1	0		0		0	1	1	4
San Jose City College (535)	100%	50%	100%	N/A	N/A	N/A	100%	N/A	100%	N/A	50%	80%	81%
pass	2	1	2				1		2		1	4	13
fail	0	1	0				0		0		1	1	3
Santa Rosa Junior College (538)	100%	N/A	100%	80%	100%	100%	100%	100%	N/A	100%	N/A	N/A	93%
pass fail	1 0		0	4	3	0	0	0		0			13 1
		1000/		•					21/2				
Shasta/Trinity Regional Occupational Program (455)	N/A	100%	N/A	N/A	N/A	N/A	N/A	N/A	N/A	N/A	N/A	N/A	100%
pass fail		0											0
Southern California Regional Occupational Center - (612)	N/A	100%	N/A	N/A	N/A	N/A	N/A	N/A	100%	N/A	50%	100%	86%
	IN/A		IN/A	IN/A	IN/A	IN/A	IN/A	IN/A		IN/A			
pass fail		0							0		1	0	6 1
The Valley School of Dental Assisting (920)	N/A	N/A	N/A	N/A	N/A	N/A	N/A	N/A	N/A	N/A	N/A	100%	100%
pass							,,,,			,,,,		1	1
fail												0	0
Tri Cities Regional Occupational Program (877)	N/A	N/A	N/A	N/A	N/A	N/A	N/A	N/A	N/A	N/A	100%	N/A	100%
pass											1		1
fail											0		0
United Education Institute - Anaheim (916)	N/A	N/A	N/A	100%	N/A	N/A	100%	100%	N/A	0%	100%	N/A	83%
pass				1			1	1		0	2		5
fail				0			0	0		1	0		1
United Education Institute - Bakersfield (926)	67%	60%	67%	N/A	67%	50%	33%	100%	0%	0%	0%	29%	44%
pass	2	3	2		2	1	1	1	0	0	0	2	14
fail	1	2	1		1	1	2	0	2	3	7	5	25
United Education Institute - Chula Vista (879)	100%	60%	40%	40%	0%	0%	100%	33%	67%	0%	N/A	100%	51%
pass	1 0	3 2	3	3	0	0 2	0	1 2	6	0		0	18 17
fail													
United Education Institute - El Monte (909)	N/A	N/A	N/A	100%	100%	N/A	N/A	N/A	50%	N/A	N/A	33%	80%
pass fail				0	0				1			2	1
United Education Institute - Encino (453)	100%	25%	50%	67%	0%	0%	N/A	60%	100%	25%	33%	50%	44%
	100 %	1	1	2	0	0	14/74	3	3	1	1	2	15
pass fail	0	3	1	1	4	1		2	0	3	2	2	19
United Education Institute - Fresno (927)	67%	100%	N/A	N/A	25%	0%	0%	0%	29%	80%	17%	67%	38%
pass	2	1			1	0	0	0	2	4	1	2	13
fail	1	0			3	2	2	1	5	1	5	1	21
United Education Institute - Gardena (915)	100%	N/A	0%	100%	N/A	100%	N/A	N/A	50%	0%	0%	0%	40%
pass	1		0	1		1			1	0	0	0	4
fail	0		1	0		0			1	2	1	1	6
United Education Institute - Huntington Park (448)	50%	33%	50%	0%	33%	50%	N/A	75%	17%	50%	100%	50%	42%
pass	2	2	1	0	2	1		3	1	3	2	2	19
fail	2	4	1	3	4	1		1	5	3	0	2	26
United Education Institute - Los Angeles (449)	0%	N/A	N/A	N/A	N/A	N/A	0%	N/A	N/A	0%	N/A	N/A	0%
pass	0						0			0			0
fail	1						1			1			3

67%	0%
4	0
2	0
88%	50%
7	1
100%	0%
3	0
0	0
0%	0%
0	0
0	0
80%	1%
1	0
100%	0%
0	0
100%	0%
1	0
0	0
75%	100%
3	1
1	0
33%	12%
4	2
	15
71% 5	56% 5
2	4
50%	0%
2	0
2	1
40%	67%
4	6
6	3
33%	44%
5	4
10 33%	5 0%
2	3
54%	44%
7	4
6	5
0%	0%
0	0
0	2

50%

0

2

100%

0

0%

0

0

17%

5

40%

3

50%

1

33%

4

0%

0

0

0%

0

0

0%

0

0

0%

0

0

38%

50

80

29%

11

23

168

67%

1

33%

1

100%

1

0

60%

2

33%

3

50%

4 50%

3

100%

1

0

0%

0

0

0%

0

0

100%

3

0

77%

206

61

65%

30

74% 696

16

United Education Institute - Ontario (450)	0%	100%	N/A	N/A	N/A	0%	0%	N/A	N/A	100%	0%	67%	50%
pass		1		·		0	0			2	0	2	5
fai		0				1	1			0	1	1	5
United Education Institute - Riverside (917)	100%	50%	50%	100%	N/A	N/A	100%	N/A	N/A	0%	0%	100%	62%
pass		1	1	1			1			0	0	1	8
fai		1	1	0			0			2	1	0	5
United Education Institute - Sacramento (1006)	N/A	N/A	N/A	N/A	N/A	N/A	N/A	N/A	50%	N/A	0%	100%	40%
pas: fai									1		2	0	3
United Education Institute - San Diego (451)	N/A	100%	N/A	100%	N/A	N/A	N/A	N/A	100%	N/A	N/A	N/A	100%
pass		0		0					0				3
fai													0
United Education Institute - San Marcos (918)	0%	50%	67%	25%	0%	100%	0%	0%	N/A	0%	33%	60%	38%
pas:		1	1	3	2	0	0	1		1	2	2	9 15
United Education Institute - Stockton (925)	20%	0%	50%	60%	50%	N/A	100%	N/A	0%	0%	25%	100%	39%
pass		0	3	3	1	14/71	1	14// (	0	0	1	1	11
fai		1	3	2	1		0		2	1	3	0	17
Unitek College - Concord (994)	50%	0%	100%	100%	100%	100%	50%	N/A	67%	100%	0%	50%	61%
pass	1	0	1	1	2	1	1		2	1	0	1	11
fai	1 1	1	0	0	0	0	1		1	0	2	1	7
Unitek College - Sacramento (924)	N/A	100%	0%	100%	100%	100%	N/A	100%	33%	50%	50%	0%	52%
pas: fai		<u>1</u>	0	0	0	0		0	1 2	2	1	2	9 8
Unitek College - San Jose (995)	N/A	N/A	N/A	N/A	100%	100%	100%	N/A	N/A	N/A	N/A	N/A	100%
pass				,	1	1	1		,				3
fai					0	0	0						0
University of California, Los Angeles (803)	N/A	0%	0%	N/A	0%	N/A	N/A	N/A	N/A	N/A	N/A	N/A	0%
pass		0	0		0								0
fai		1	1	4000/	1	N1/A	N1/0	21/2	N1/A	N1/A	N1/0	N1/A	3
West Los Angeles College (1001)	N/A	N/A	N/A	100%	N/A	N/A	N/A	N/A	N/A	N/A	N/A	N/A	100%
pas:				0									0
National (ADA) Out of State	100%	N/A	N/A	N/A	N/A	N/A	N/A	N/A	100%	N/A	100%	100%	100%
pass									1		1	1	5
fai									0		0	0	0
Work Experience	70%	76%	63%	72%	51%	46%	74%	58%	72%	64%	56%	66%	65%
pas:		44 14	41 24	59 23	31 30	21 25	25 9	35 25	59 23	47 27	40 31	50 26	501 278
Mixed Education and Work Experience	77%	55%	71%	74%	50%	56%	50%	55%	0%	47%	35%	50%	61%
pass		6	12	17	8	9	2	10	10	7	6	6	103
fai		5	5	6	5	7	2	8	4	8	11	6	70
DEDOCAT DAG	700/	700/	C00/	700/	C40/	C40/	670/	660/	740/	CE0/	E40/	500/	000/
PERCENT PASS TOTAL PASS		72% 125	69% 140	76% 187	61% 121	61% 89	67% 81	66% 134	71% 192	65% 169	54% 141	58% 147	66% 1,656
TOTAL FAIL		49	64	60	76	57	40	70	79	93	121	106	866

<sup>\*</sup>The totals for the First Time and Repeat Test Takers only includes those that tested in 2021

#### **RDAEF WRITTEN EXAMINATION SCHOOL STATISTICS**

entral California Dental Academy (011)  pas fa ental Career Institute (008)  pas fa		100%	100%	N1/A									
ental Career Institute (008) pas	il			N/A	N/A	N/A	100%	100%	100%	N/A	100%	N/A	100%
ental Career Institute (008)			2				1	1	1		1		8
pas	N/A	0	0				0	0	0		0		0
	14// (	N/A	100%	N/A	N/A	N/A	N/A	N/A	N/A	N/A	33%	25%	42%
fa	_		2								2	1	5
			0								4	3	7
ental Specialties Institute (013)	67%	100%	100%	N/A	N/A	100%	N/A	100%	N/A	N/A	N/A	N/A	91%
pas		3	2			1		2					10
fa		0	0			0		0					1
xpanded Functions Dental Assistants Assoc. (004)	N/A	50%	100%	100%	N/A	100%	0%	0%	N/A	N/A	100%	100%	90%
pas		1	6	5		1	0	1			1	3	18
fa		1	0	0		0		0			0	0	2
oward Healthcare Academy (009)	100%	0%	67%	100%	N/A	100%	N/A	100%	N/A	50%	100%	N/A	73%
pas		0	2	1		1		1		1	1		8
fa			1	0	N1/A	0	N1/0	0	N1/A		0	4000/	3
Productions (005)	67%	78%	88%	100%	N/A	N/A	N/A	N/A	N/A	N/A	N/A	100%	88%
pas fa	_	7 2	7	7								5 0	28 4
			-		N1/A	4000/	N1/0	4000/	N1/0	N1/A	N1/A		
oma Linda University (007)	100%	100%	83%	100%	N/A	100%	N/A	100%	N/A	N/A	N/A	67%	82%
pas fa		0	5 1	0		0		0				6 3	18 4
rdemy (014)	N/A	N/A	N/A	N/A	N/A	N/A	N/A	N/A	N/A	100%	N/A	100%	100%
pas	s									1		3	4
fa	il									0		0	0
he FADE Institute, Inc. (010)	N/A	N/A	N/A	50%	86%	100%	83%	N/A	N/A	100%	100%	60%	87%
pas				1	6	3	5			11	4	3	33
fa	il			1	1	0	1			0	0	2	5
niversity of the Pacfic (006)	N/A	100%	100%	80%	100%	0%	100%	N/A	N/A	N/A	N/A	0%	88%
pas		1	11	4	5	0	1					0	22
fa	il	0	0	1	0	2	0					1	4
PERCENT PAS	<b>75%</b>	79%	92%	91%	92%	78%	78%	100%	100%	93%	69%	70%	84%
TOTAL PAS		15	37	21	11	76%	76%	6	100%	13	9	21	154
TOTAL FAI		4	3	2	1	2	2	0	0	1	4	9	30

YTD	YTD
First	Repeat
Time	Testers
Testers	
100%	0%
4	0
0	0
25%	50%
2	1
6	1
100%	100%
1	1
0	0
80%	100%
4	1
1	0
75%	0%
3	0
1	0
100%	0%
5	0
0	0
100%	50%
6	1
2	1
100%	0%
4	0
0	0
95%	60%
20	3
1	2
0%	100%
0	1
1	0
80%	67%
49	8
12	4

<sup>\*</sup>The totals for the First Time and Repeat Test Takers only includes those that tested in 2021

#### **OA WRITTEN EXAMINATION SCHOOL STATISTICS**

Program	Jun-20	Jul-20	Aug-20	Sep-20	Oct-20	Nov-20	Dec-20	Jan-21	Feb-21	Mar-21	Apr-21	May-21	Jun-21	YTD Total
Adams and Gimlen Dental (034)	N/A	N/A	100%	N/A	N/A	N/A	N/A	N/A	N/A	N/A	N/A	N/A	N/A	100%
pass fail			0											0
American Canyon Orthodontics (092)	N/A	N/A	N/A	N/A	N/A	N/A	100%	N/A	N/A	N/A	N/A	N/A	N/A	100%
pass							1							1
fail							0							0
Barbara G. Yee, DDS (071) pass	N/A	N/A	N/A	N/A	N/A	N/A	N/A	N/A	N/A	N/A	N/A	0%	N/A	0%
fail												1		1
Bernstein Orthodontics (047)	N/A	N/A	N/A	N/A	0%	0%	N/A	0%	N/A	N/A	0%	N/A	100%	20%
pass					0	0		0			0		1	1
fail California Institute of Dental Education (127)	N/A	N/A	N/A	N/A	1 N/A	1 N/A	0%	1 N/A	25%	0%	1 0%	50%	0 N/A	4 22%
pass	IN/A	IN/A	IN/A	IN/A	N/A	IN/A	0	IN/A	1	0	0	1	IN/A	2
fail							1		3	1	1	1		7
Carole Randolph DDS, MS, Inc. (165)	N/A	N/A	N/A	N/A	N/A	N/A	N/A	N/A	N/A	N/A	N/A	100%	N/A	100%
pass fail												0		0
Cerritos College (132)	N/A	0%	N/A	0%	N/A	N/A	N/A	N/A	N/A	N/A	N/A	N/A	N/A	0%
pass	,	0	1 47 1	0	1411			1 410 1	1411	1 410 7		,	,	0
fail		1		1										2
Chapa-De Indian Health Program (152)	N/A	N/A	N/A	100%	N/A	N/A	N/A	N/A	N/A	N/A	N/A	N/A	N/A	100%
pass fail				0										0
Dental Advantage (123)	N/A	N/A	N/A	0%	0%	0%	0%	0%	0%	100%	100%	67%	100%	25%
pass				0	0	0	0	0	0	1	1	2	1	5
fail	NI/A	NI/A	NI/A	3	2	2	4	2	1	0	0	1	0	15
Dental Career Institute (006) pass	N/A	N/A	N/A	N/A	N/A	N/A	N/A	N/A	N/A	0%	N/A	N/A	N/A	0% 0
fail										1				1
Dental Pros (007)	N/A	50%	0%	0%	N/A	50%	100%	0%	25%	100%	0%	50%	N/A	28%
pass		1	0	0		1	2	0	1	1	0	1		5 13
fail Dental Specialties Institute Inc. (015)	N/A	100%	2 50%	1 N/A	N/A	1 N/A	100%	1 N/A	3 100%	0	50%	100%	N/A	70%
pass	14// (	1	1	14// (	14// (	14/71	1	14/7 (	1	0	1	2	14/7 (	7
fail		0	1				0		0	1	1	0		3
Diablo Orthodontic Specialities (096)	N/A	0%	N/A	100%	N/A	N/A	N/A	N/A	N/A	N/A	N/A	N/A	N/A	50%
pass fail		<u>0</u>		0										1
Downey Adult School (004)	N/A	N/A	0%	0%	50%	0%	0%	N/A	0%	N/A	N/A	N/A	0%	11%
pass			0	0	1	0	0		0				0	1
fail	N1/A	N1/A	2	2	1	1	1	N1/A	1	N1/A	N1/A	N1/A	1	8
Dr. Kurt Stromberg (014)	N/A	N/A	N/A	N/A	100%	N/A	N/A	N/A	N/A	N/A	N/A	N/A	N/A	100%
fail					0									0
Dr. Lili Mirtorabi Orthodontics (021)	100%	N/A	100%	N/A	N/A	N/A	N/A	100%	N/A	100%	N/A	100%	N/A	100%
pass	2		1					1		1		3		8
fail Dr. Waleed Soliman Brite Dental Group (020)	0 N/A	N/A	0 N/A	50%	N/A	0%	100%	0 N/A	N/A	0	33%	0 100%	N/A	0 44%
pass		IN/P	IN/PA	1	IN/ <i>F</i> A	0	100%	IN//A	IN//A	0	1	1	TV//A	44 /6
fail				1		1	0			1	2	0		5
Expanded Functions Dental Assistant Assoc (001)	50%	0%	0%	0%	57%	0%	N/A	0%	25%	25%	14%	43%	25%	33%
pass fail	1	3	0 1	2	3	2		2	3	3	6	3 4	4	12 34
Tail	_ '	3	1		3				3	3	υ	4	4	34

#### **OA WRITTEN EXAMINATION SCHOOL STATISTICS**

Program	Jun-20	Jul-20	Aug-20	Sep-20	Oct-20	Nov-20	Dec-20	Jan-21	Feb-21	Mar-21	Apr-21	May-21	Jun-21	YTD Total
Hamid Barkhovdar, DDS (124)	50%	60%	33%	75%	33%	0%	50%	0%	100%	60%	0%	100%	0%	46%
pass	2	3	1	3	2	0	1	0	5	3	0	2	0	22
fail	2 0%	2 N/A	2 N/A	1 N/A	4 50%	5 0%	100%	3 0%	0%	2 0%	2 0%	0%	2 0%	26 17%
Howard Healthcare Academy, LLC (084)  pass	0	IN/A	IN/A	IN/A	1	0	10076	0 78	0	0	0	0	0	2
fail	1				1	1	0	1	1	1	2	1	1	10
M. John Redmond, DDS MS Inc. (024)	N/A	N/A	N/A	N/A	N/A	N/A	N/A	N/A	N/A	0%	0%	N/A	N/A	0%
pass										0	0			0
fail		N1/A	N1/A	N1/A	N1/A	N1/A	N1/A	N1/A	N1/A	1	1	00/	N1/A	2
Kairos Career College (117)	N/A	N/A	N/A	N/A	N/A	N/A	N/A	N/A	N/A	N/A	N/A	0%	N/A	0%
pass fail												1		1
Kanwar Sachdeva, DDS (070)	0%	N/A	N/A	0%	N/A	N/A	0%	N/A	0%	N/A	N/A	N/A	0%	0%
pass	0			0			0		0				0	0
fail	1			1			1		1				2	6
Karishma B. Jumani, DDS, Inc.	N/A	N/A	N/A	N/A	N/A	N/A	N/A	N/A	N/A	N/A	0%	N/A	N/A	0%
pass fail											1			0
Loma Linda University, School of Dentistry (090)	N/A	0%	N/A	N/A	N/A	N/A	N/A	N/A	N/A	N/A	N/A	N/A	100%	50%
pass	14// (	0	14// (	14/7 (	14// (	14// (	14// (	14/71	14/71	14// (	14// (	14// (	1	1
fail		1											0	1
Markhan Orthodontics (093)	N/A	0%	N/A	N/A	N/A	N/A	N/A	N/A	N/A	N/A	N/A	N/A	N/A	0%
pass		0												0
fail		1	N1/A	N1/A	N1/A	N1/A	N1/A	N1/0	N1/A	N1/A	N1/A	N1/A	N1/A	1
Mark Holt Orthodontics (060)  pass	0%	N/A	N/A	N/A	N/A	N/A	N/A	N/A	N/A	N/A	N/A	N/A	N/A	100%
pass fail	0													0
Monterey Bay Orthodontics (151)	N/A	N/A	N/A	N/A	N/A	N/A	N/A	100%	N/A	N/A	N/A	N/A	0%	50%
pass								1					0	1
fail								0					1	1
OC Dental Specialists (128)	N/A	N/A	100%	N/A	N/A	N/A	N/A	N/A	N/A	0%	N/A	0%	0%	25%
pass fail			0							2		0 1	0 1	3
Orthoworks Dental Group, Dr. David Shen (043)	N/A	N/A	0%	0%	0%	0%	N/A	N/A	N/A	N/A	N/A	N/A	N/A	0%
pass	14/7	14/7	0	0	0	0	14/7	14/71	14/71	14/71	14// (	14// (	14// (	0
fail			1	1	2	1								5
Parkside Dental (041)	N/A	N/A	N/A	N/A	N/A	N/A	N/A	N/A	N/A	N/A	N/A	100%	N/A	100%
pass												1		1
Fail	N/A	0%	N/A	1000/	N/A	NI/A	N/A	N/A	N/A	1000/	NI/A	0	N/A	0 67%
Pasadena City College (011)  pass	IN/A	0%	N/A	100%	N/A	N/A	IN/A	N/A	N/A	100%	N/A	N/A	IN/A	2
fail		1		0						0				1
Riverside County Office of Education (087)	N/A	N/A	0%	N/A	N/A	N/A	N/A	N/A	N/A	N/A	N/A	N/A	N/A	0%
pass			0											0
fail			1											1
Samra Low Orthodontics (156)	N/A	N/A	N/A	N/A	N/A	N/A	100%	N/A	N/A	N/A	N/A	N/A	N/A	100%
pass fail							0							0
Southern California Orthodontic Assisting School (149)	50%	0%	67%	0%	33%	0%	33%	100%	33%	0%	33%	83%	0%	38%
pass	1	0	2	0	1	0	1	2	1	0	2	5	0	15
fail		1	1	3	2	2	2	0	2	2	4	1	3	24
Steven Lee Orthodontics (091)	N/A	N/A	N/A	N/A	N/A	N/A	N/A	N/A	N/A	100%	N/A	N/A	N/A	100%
pass										1				1
fail										0				0

#### **OA WRITTEN EXAMINATION SCHOOL STATISTICS**

Program	Jun-20	Jul-20	Aug-20	Sep-20	Oct-20	Nov-20	Dec-20	Jan-21	Feb-21	Mar-21	Apr-21	May-21	Jun-21	YTD Total
The FADE Institute, Inc. (137)	100%	N/A	100%	0%	100%	75%	N/A	N/A	100%	N/A	67%	100%	0%	78%
pas			1	0	5	3			3		2	2	0	18
Toth and Torossian Partnership (110)	I 0 N/A	N/A	0 N/A	1 0%	0 N/A	1 0%	0%	100%	0 N/A	N/A	1 N/A	0 N/A	2 N/A	5 25%
pass		IN/A	IN/A	0 %	IN/A	0%	0%	100%	IN/A	IN/A	IN/A	IN/A	IN/A	1
fa				1		1	1	0						3
Touni Orthodontics Dental Practice (134)	N/A	100%	N/A	N/A	N/A	N/A	N/A	N/A	N/A	N/A	N/A	N/A	100%	100%
pas	5	1											1	2
fai		0											0	0
Tsai & Snowden Esthetic Partners Dental Group (106)	N/A	N/A	N/A	N/A	N/A	0%	0%	N/A	N/A	N/A	N/A	100%	0%	33%
pas						0	0					1	0	1
fai Valley School of Dental Assisting (027)	N/A	40%	N/A	0%	40%	1 67%	1 0%	N/A	100%	N/A	67%	33%	100%	3 50%
pass		2	IN/A	0%	2	2	0%	IN/A	2	IN//A	2	1	100%	12
fa		3		1	3	1	1		0		1	2	0	12
Weideman Pediatric Dentistry & Orthodontics (144)	N/A	N/A	0%	67%	N/A	N/A	100%	N/A	N/A	N/A	N/A	N/A	N/A	60%
pas			0	2			1							3
fai			1	1			0							2
Western Dental Services - Bakersfield (062)	N/A	N/A	N/A	N/A	N/A	N/A	N/A	N/A	0%	N/A	0%	0%	0%	0%
pas									0		0	0	0	0
fai Western Dental Services - Manteca (062)	N/A	N/A	N/A	N/A	N/A	N/A	N/A	N/A	1 0%	N/A	1 0%	1 N/A	2 0%	5 0%
western Dental Services - Manteca (002) pass		IN/A	IN/A	IN/A	IN/A	IN/A	IN/A	IN/A	0 %	IN/A	0 76	IN/A	0%	0 %
fa									1		1		1	3
Western Dental Services - Orange (044)	N/A	N/A	N/A	N/A	N/A	N/A	N/A	N/A	N/A	N/A	N/A	N/A	0%	0%
pas	6												0	0
fai													1	1
Western Dental Services - Oxnard (103)	N/A	N/A	N/A	0%	N/A	N/A	N/A	N/A	N/A	N/A	N/A	N/A	N/A	0%
pas				0										0
fai Western Dental Services - Rancho Cordova (155)	N/A	N/A	N/A	N/A	100%	N/A	N/A	N/A	N/A	N/A	N/A	N/A	N/A	100%
pass		IN//N	IN/ <i>F</i> A	IN//A	100%	IN//A	IV/A	IN/A	IN//A	IN/A	IN//A	1 N/ <i>F</i> 1	14/74	1
fai					0									0
Western Dental Services - Sacramento (051)	0%	N/A	N/A	N/A	N/A	N/A	N/A	N/A	N/A	N/A	N/A	N/A	N/A	0%
pas														0
fai														1
Western Dental Services - San Leandro (050)	N/A	100%	N/A	N/A	N/A	N/A	N/A	N/A	N/A	N/A	N/A	N/A	N/A	100%
pas:		0												0
Western Dental Services - Santa Clara (054)	50%	N/A	0%	N/A	N/A	0%	N/A	N/A	N/A	N/A	N/A	N/A	N/A	33%
pass		14// (	0	14// (	14// (	0	14// (	14// (	14// (	14// (	14// (	14// (	14// \	1
fai			1			1								3
PERCENT PASS		38%	38%	32%	50%	21%	35%	33%	47%	38%	27%	63%	21%	39%
TOTAL PASS		9	8	10	19	6	8	5	15	9	10	26	6	141
TOTAL FAIL	. 8	15	13	21	19	22	15	10	17	15	27	15	22	219

<sup>\*</sup>The totals for the First Time and Repeat Test Takers only includes those that tested in 2021

Repeat

#### DSA WRITTEN EXAMINATION SCHOOL STATISTICS

Program		Jul-20	Aug-20	Sep-20	Oct-20	Nov-20	Dec-20	Jan-21	Feb-21	Mar-21	Apr-21	May-21	Jun-21	Total
Dr. H. Mark Cox, DDS (008)		N/A	N/A	N/A	N/A	N/A	N/A	N/A						
	pass													0
	fail													0
Dr. Bruce Whitcher (009)		N/A	N/A	N/A	N/A	N/A	N/A	N/A						
	pass fail													0
Dr. Ned Nix (004)	ian	N/A	33%	100%	100%	0%	0%	N/A	N/A	N/A	N/A	N/A	N/A	60%
	pass		1	1	1	0.11		7 377 0			7.00	7 7,7 7		3
	fail		2	0	0									2
Michael P. Morrissette, DDS (016)		N/A	N/A	N/A	N/A	N/A	N/A	N/A						
	pass													0
	fail													0
Robert E. Bell, DDS, Inc. (017)		N/A	N/A	N/A	N/A	N/A	N/A	100%						
	pass													0
	fail													0
Steven Miyamoto, DDS (019)		N/A	N/A	N/A	N/A	N/A	N/A	N/A						
	pass fail													0
Dental Specialties Institute (028)	iuii	N/A	N/A	N/A	N/A	N/A	N/A	N/A						
	pass													0
	fail													0
Robert Charles Mcintosh (043)		N/A	N/A	N/A	N/A	N/A	N/A	N/A						
	pass													0
	fail													0
	PERCENT PASS	0%	33%	100%	100%	0%	0%	0%	0%	0%	0%	0%	0%	60%
	TOTAL PASS	0	1	1	1	0	0	0	0	0	0	0	0	3
	TOTAL FAIL	0	2	0	0	0	0	0	0	0	0	0	0	2

YTD First Time Testers	YTD Repeat Testers
0%	0%
0	0
0	0
0%	0%
0	0
0	0
100%	0%
0	0
0	0
0%	0%
0	0
0	0
0%	0%
0	0
0	0
100%	0%
0	0
0	0
0%	0%
0	0
0	0
100%	0%
0	0
0	0
0%	0%
0	0
0	0

#### BUSINESS, CONSUMER SERVICES AND HOUSING AGENCY • GAVIN NEWSOM, GOVERNOR

#### **DENTAL BOARD OF CALIFORNIA**





#### MEMORANDUM

DATE	August 2, 2021
то	Members of the Dental Assisting Council
FROM	Mirela Taran, Licensing Analyst Dental Board of California
SUBJECT	Agenda Item 6: Update on Dental Assisting Licensing Statistics

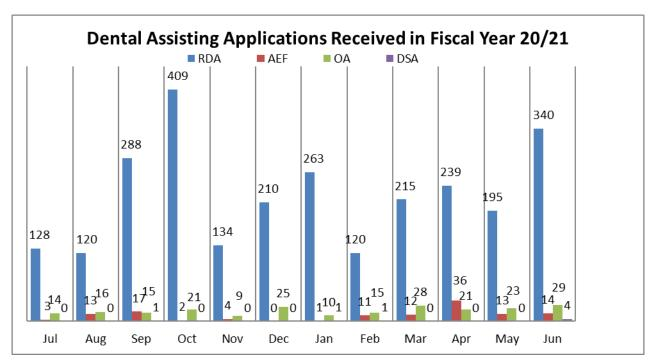
The following tables provide monthly dental assistant license application statistics for fiscal years 2018/2019, 2019/2020, and 2020/2021.

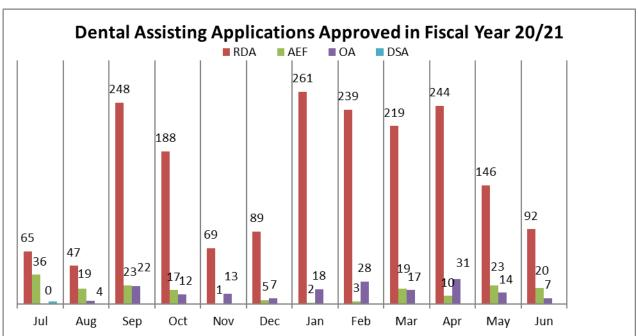
		De	ntal As	sistant	t Appli	cations	Recei	ved by	Month				
	July	Aug	Sept	Oct	Nov	Dec	Jan	Feb	Mar	Apr	May	Jun	Totals
RDA 18/19	234	299	179	156	133	178	150	203	254	267	222	449	2,724
RDA 19/20	325	204	320	328	131	326	204	153	273	47	42	100	2,453
RDA 20/21	128	120	288	409	134	210	263	120	215	239	195	340	2,661
RDAEF 18/19	19	29	2	3	0	2	0	1	35	42	19	1	153
RDAEF 19/20	9	11	11	1	0	5	45	1	69	6	1	3	162
RDAEF 20/21	3	13	17	2	4	0	1	11	12	36	13	14	126
OA 18/19	44	26	27	12	16	31	15	43	50	32	28	27	351
OA 19/20	20	31	31	47	14	42	19	18	17	6	2	11	258
OA 20/21	14	16	15	21	9	25	10	15	28	21	23	29	226
DSA 18/19	0	1	1	0	1	0	1	0	0	1	0	0	5
DSA 19/20	0	0	5	0	0	0	1	0	2	2	0	2	12
DSA 20/21	0	0	1	0	0	0	1	1	0	0	0	4	7
		De	ntal As	sistant	Applic	cations	Appro	ved by	Month				
	Jul	Aug	Sept	Oct	Nov	Dec	Jan	Feb	Mar	Apr	May	Jun	Totals
RDA 18/19	259	242	204	226	202	166	122	162	181	182	131	161	2,238
RDA 19/20	339	316	213	235	195	216	126	239	80	209	106	105	2,379
RDA 20/21	65	47	248	188	69	89	261	239	219	244	146	92	1,907
RDAEF 18/19	7	21	13	13	7	1	0	0	33	41	17	0	153
RDAEF 19/20	2	0	11	20	2	1	17	31	1	6	0	0	91
RDAEF 20/21	36	19	23	17	1	5	2	3	19	10	23	20	178
OA 18/19	24	38	20	31	21	14	12	34	37	21	19	11	282
OA 19/20	26	19	37	26	23	17	23	24	7	25	10	5	242
OA 20/21	0	4	22	12	13	7	18	28	17	31	14	7	173

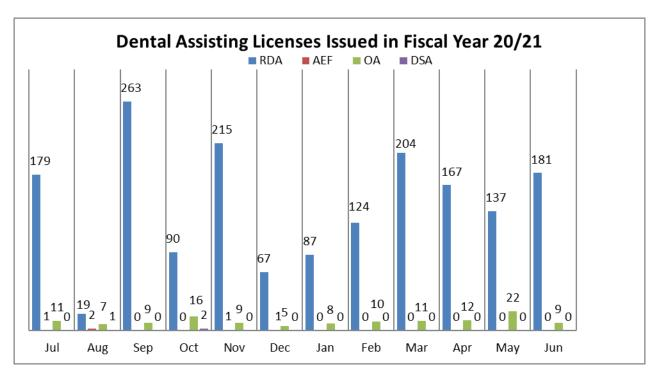
	De	ental As	ssistan	t Appli	cations	Appro	oved by	y Month	n (Cont	inued)			
	Jul	Aug	Sept	Oct	Nov	Dec	Jan	Feb	Mar	Apr	May	Jun	Totals
DSA 18/19	1	1	1	1	1	0	0	0	1	1	0	0	7
DSA 19/20	0	0	0	1	0	1	0	0	1	2	1	0	6
DSA 20/21	3	0	0	0	0	0	0	0	0	0	0	0	3
			Dental	Assist	ant Lic	enses	Issued	by Mo	nth				
	Jul	Aug	Sept	Oct	Nov	Dec	Jan	Feb	Mar	Apr	May	Jun	Totals
RDA 18/19	293	216	228	223	204	205	193	117	149	202	106	192	2,328
RDA 19/20	217	184	245	252	248	294	185	146	104	27	51	81	2,034
RDA 20/21	179	19	263	90	215	67	87	124	204	167	137	181	1,733
RDAEF 18/19	3	24	4	3	8	1	0	0	32	14	2	70	161
RDAEF 19/20	7	20	3	12	7	2	2	12	11	0	1	1	78
RDAEF 20/21	1	2	0	0	1	1	0	0	0	0	0	0	5
OA 18/19	30	28	28	20	20	17	32	15	15	22	20	22	269
OA 19/20	18	28	18	25	29	17	19	12	16	5	8	10	205
OA 20/21	11	7	9	16	9	5	8	10	11	12	22	9	129
DSA 18/19	1	1	0	1	0	0	1	1	0	2	1	0	8
DSA 19/20	0	0	0	1	0	1	0	1	0	0	1	3	7
DSA 20/21	0	1	0	2	0	0	0	0	0	0	0	0	3
		Ca	ncelled	Denta	Assis	tant A	plicati	ions by	Month				
	Jul	Aug	Sept	Oct	Nov	Dec	Jan	Feb	Mar	Apr	May	Jun	Totals
RDA 18/19	4	3	3	3	1	4	1	4	2	4	0	1	30
RDA 19/20	3	0	4	1	1	1	2	2	4	0	0	1	19
RDA 20/21	0	0	0	1	0	1	2	1	2	0	3	1	11
RDAEF 18/19	0	0	0	0	0	0	0	0	2	0	1	0	3
RDAEF 19/20	0	1	1	1	0	0	0	0	1	1	0	0	5
RDAEF 20/21	0	1	0	0	1	1	2	0	1	0	0	2	8
OA 18/19	0	1	1	0	0	2	1	0	0	0	0	0	5
OA 19/20	0	0	0	0	0	0	0	0	0	0	0	0	0
OA 20/21	0	0	0	0	0	0	0	0	0	0	0	0	0
DSA 18/19	0	0	0	0	0	0	0	0	0	0	0	0	0
DSA 19/20	0	0	0	0	0	0	0	0	0	0	0	0	0
DSA 20/21	0	0	0	0	0	0	0	0	0	0	0	0	0
		Wit	hdrawr	Denta	l Assis	stant A	pplicat	ions by	Month	1			
	Jul	Aug	Sep	Oct	Nov	Dec	Jan	Feb	Mar	Apr	May	Jun	Totals
RDA 18/19	0	2	0	4	4	2	2	0	6	3	5	4	32
RDA 19/20	7	1	6	3	7	0	6	0	7	1	1	1	40
RDA 20/21	0	3	7	2	1	3	1	1	2	0	0	1	21
RDAEF 18/19	0	1	0	0	0	0	0	0	0	0	2	0	3
RDAEF 19/20	0	1	0	0	0	0	1	0	0	0	0	0	2
			1	1	l	ı		ı	1	1	ļ		

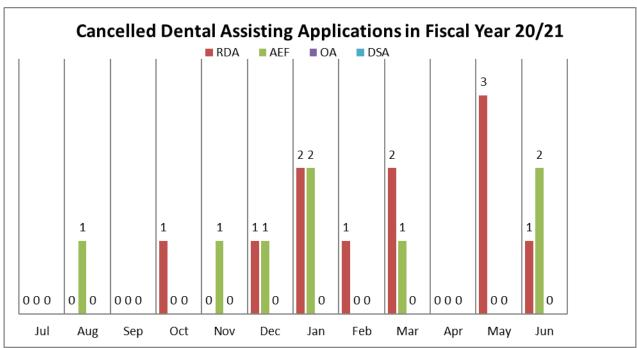
	Wit	thdraw	n Denta	al Assi	stant A	pplica	tions b	y Mont	h (Con	tinued	)		
	Jul	Aug	Sep	Oct	Nov	Dec	Jan	Feb	Mar	Apr	May	Jun	Totals
OA 18/19	0	1	0	1	0	0	1	0	0	1	1	3	8
OA 19/20	1	2	1	0	0	0	2	1	0	0	0	0	7
OA 20/21	1	0	0	0	0	0	0	0	0	0	0	0	1
DSA 18/19	0	0	0	0	0	0	0	0	0	0	0	0	0
DSA 19/20	0	0	0	0	0	0	0	0	0	0	0	0	0
DSA 20/21	0	0	0	0	0	0	0	1	0	0	0	0	1
		D	enied [	Dental A	Assista	ant App	olicatio	ns by N	/lonth				
	Jul	Aug	Sep	Oct	Nov	Dec	Jan	Feb	Mar	Apr	May	Jun	Totals
RDA 18/19	0	0	0	0	1	0	0	1	1	0	0	0	3
RDA 19/20	2	2	0	0	0	0	1	1	0	1	1	1	9
RDA 20/21	1	0	0	0	0	0	1	0	3	2	0	2	9
RDAEF 18/19	0	0	0	0	0	0	0	0	0	0	0	0	0
RDAEF 19/20	0	0	0	0	0	0	0	0	0	0	0	0	0
RDAEF 20/21	0	0	0	0	0	0	0	0	0	0	0	0	0
OA 18/19	0	0	0	0	0	0	0	0	0	0	0	0	0
OA 19/20	0	0	0	0	0	0	0	0	0	0	0	0	0
OA 20/21	0	0	0	0	0	0	0	0	0	0	0	1	1
DSA 18/19	0	0	0	0	0	0	0	0	0	0	0	0	0
DSA 19/20	0	0	0	0	0	0	0	0	0	0	0	0	0
DSA 20/21	0	0	0	0	0	0	0	0	0	0	0	0	0

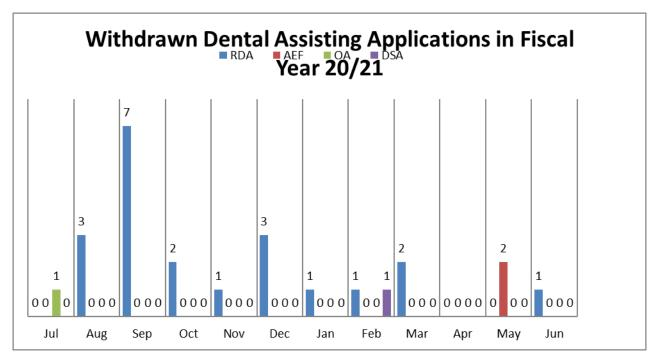
Application Definitions							
Received	Application received in paper format or electronically through BreEZe system.						
Approved	Application for eligibility of licensure processed with required documentation and examination eligibility issued.						
License Issued  Final application including examination results approved and license issued.							
Cancelled	Board requests staff to remove application (i.e. duplicate).						
Withdrawn	Applicant requests Board to remove application for eligibility of licensure.						
Denied	The Board denies an application on the on the grounds that the applicant has been convicted of a crime or has been subject to formal discipline; in accordance with Business and Professions Code, Division 1.5, Chapter 2, Denial of Licenses.						

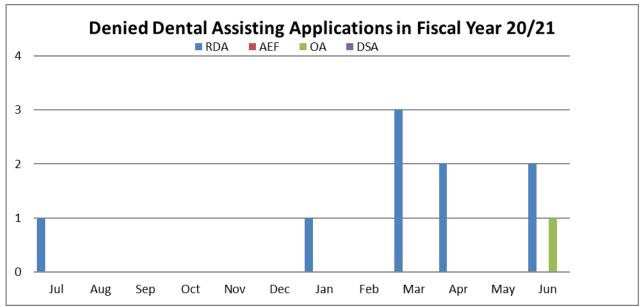












#### **Dental Assistant License Status Statistics**

The following table provides dental assistant license and permit status statistics for fiscal year 2018/2019, 2019/2020, and 2020/2021.

License Type	License Status	FY 18/19	FY 19/20	FY 20/21	
	Active	30,116	30,465	30,317	
Denistand Dental Assistant	Inactive	4,401	4,321	4,155	
Registered Dental Assistant	Delinquent	11,471	11,636	11,802	
	Cancelled	46,276	47,759	49,700	
License Type	License Status	FY 18/19	FY 19/20	FY 20/21	
	Active	1,542	1,584	1,522	
Registered Dental Assistant	Inactive	72	75	74	
in Expanded Functions	Delinquent	212	213	251	
	Cancelled	323	350	379	
License Type	License Status	FY 18/19	FY 19/20	FY 20/21	
	Active	1,137	1,281	1,340	
Outh a danstin Appintant	Inactive	19	23	34	
Orthodontic Assistant	Delinquent	109	158	211	
	Cancelled	2	4	13	
License Type	License Status	FY 18/19	FY 19/20	FY 20/21	
	Active	1,167	36	38	
Dantal Cadatian Assistant	Inactive	21	2	3	
Dental Sedation Assistant	Delinquent	125	15	13	
	Delinquent				

Definitions	
Active	An individual who has an active status and has completed all renewal requirements receives this status.
Inactive	An individual who has an inactive status; has paid the renewal fees but cannot perform the duties of the license unless the license is reactivated. Continuing education units are not required for inactive license renewal.
Delinquent	An individual who does not comply with renewal requirements receives this status until renewal requirements are met.
Cancelled	An individual who fails to comply with renewal requirements by a set deadline will receive this status. Total number of licenses / permits cancelled to date.



#### BUSINESS, CONSUMER SERVICES AND HOUSING AGENCY . GAVIN NEWSOM, GOVERNOR

#### **DENTAL BOARD OF CALIFORNIA**

2005 Evergreen St., Suite 1550, Sacramento, CA 95815
P (916) 263-2300 | F (916) 263-2140 | www.dbc.ca.gov



The following table provides statistics on population (pop.), current and active Registered Dental Assistant (RDA) licenses by county, pop. per RDA license by county for fiscal years 2018/2019, 2019/2020, and 2020/2021.

County	RDA 18/19	Pop. 18/19	Pop. per RDA 18/19	DDS 18/19	RDA to DDS Ratio 18/19	RDA 19/20	Pop. 19/20	Pop. per RDA 19/20	DDS 19/20	RDA to DDS Ratio 19/20	RDA 20/21	Pop. 20/21	Pop. per RDA 20/21	DDS 20/21	RDA to DDS Ratio 20/21
Alameda	1,278	1,669,301	1,306	1,458	1:1	1,275	1,669,301	1,309	1,475	1:1	1,252	1,670,834	1,334	1,497	1:1
Alpine	0	1,162	N/A	1	0:1	1	1,162	N/A	1	1:1	0	1,142	N/A	1	0:1
Amador	61	38,294	627	22	3:1	59	38,294	649	23	3:1	57	37,676	660	23	2:1
Butte	271	226,466	836	141	2:1	263	226,466	861	130	2:1	267	210,291	787	126	2:1
Calaveras	56	45,117	806	16	4:1	59	45,117	764	17	3:1	61	45,023	738	18	3:1
Colusa	26	22,117	851	5	5:1	26	22,117	850	6	4:1	28	21,902	782	6	5:1
Contra Costa	1,303	1,155,879	887	1,093	1:1	1,284	1,155,879	900	1,117	1:1	1,285	1,153,561	897	1,123	1:1
Del Norte	28	27,401	979	11	3:1	29	27,401	944	13	2:1	29	27,298	941	15	2:1
El Dorado	226	191,848	849	161	1:1	227	191,848	845	160	1:1	220	193,227	878	161	1:1
Fresno	859	1,018,241	1,185	597	1:1	874	1,018,241	1,165	613	1:1	907	1,023,358	1,128	622	1:1
Glenn	49	29,132	595	9	6:1	45	29,132	647	10	5:1	49	29,400	600	10	5:1
Humboldt	172	135,333	787	69	2:1	168	135,333	805	70	2:1	170	133,302	784	68	2:1
Imperial	91	190,266	2,091	39	2:1	92	190,266	2,068	40	2:1	85	188,777	2,220	38	2:1
Inyo	12	18,593	1,549	12	1:1	13	18,593	1,430	11	1:1	11	18,584	1,689	9	1:1
Kern	612	916,464	1,497	336	2:1	628	916,464	1,459	360	2:1	624	917,553	1,470	350	2:1
Kings	135	153,710	1,139	64	2:1	139	153,710	1,105	67	2:1	139	153,608	1,105	64	2:1
Lake	78	65,071	834	46	2:1	84	65,071	774	46	2:1	90	64,040	711	45	2:1
Lassen	48	30,150	628	24	2:1	54	30,150	558	24	2:1	48	28,833	600	24	2:1
Los Angeles	4,682	10,253,716	2,190	8,342	1:2	4,776	10,253,716	2,146	8,426	1:2	4,748	10,172,951	2,142	8,502	1:2
Madera	138	159,536	1,156	53	3:1	133	159,536	1,199	45	3:1	137	158,147	1,154	43	3:1

County	RDA 18/19	Pop. 18/19	Pop. per RDA 18/19	DDS 18/19	RDA to DDS Ratio 18/19	RDA 19/20	Pop. 19/20	Pop. per RDA 19/20	DDS 19/20	RDA to DDS Ratio 19/20	RDA 20/21	Pop. 20/21	Pop. per RDA 20/21	DDS 20/21	RDA to DDS Ratio 20/21
Marin	192	262,879	1,369	312	1:2	186	262,879	1,413	310	1:2	183	260,831	1,425	304	1:2
Mariposa	14	18,068	1,291	7	2:1	13	18,068	1,389	7	2:1	15	18,067	1,204	7	2:1
Mendocino	100	89,009	890	56	2:1	103	89,009	864	53	2:1	103	87,946	853	52	2:1
Merced	232	282,928	1,220	90	3:1	249	282,928	1,136	93	3:1	252	283,521	1,125	91	3:1
Modoc	5	9,602	1,920	4	1:1	5	9,602	1,920	4	1:1	4	9,570	2,392	5	1:1
Mono	6	13,616	2,269	3	2:1	6	13,616	2,269	3	2:1	5	13,464	2,692	3	2:1
Monterey	403	445,414	1,105	268	1:1	400	445,414	1,113	263	2:1	392	441,143	1,125	259	2:1
Napa	142	140,779	991	112	1:1	149	140,779	944	115	1:1	137	139,088	1,015	113	1:1
Nevada	95	98,904	1,041	87	1:1	94	98,904	1,052	79	1:1	96	98,114	1,022	77	1:1
Orange	1,834	3,222,498	1,757	3,890	1:2	1,847	3,222,498	1,744	3,901	1:2	1,823	3,194,332	1,752	4,005	1:2
Placer	520	396,691	763	463	1:1	509	396,691	779	468	1:1	507	403,711	796	471	1:1
Plumas	21	19,779	942	1414	1:1	20	19,779	988	13	2:1	19	18,260	961	15	1:1
Riverside	2,024	2,440,124	1,206	14	2:1	2,089	2,440,124	1,168	1,102	2:1	2,126	2,442,304	1,148	1,111	2:1
Sacramento	1,718	1,546,174	900	1,058	2:1	1,679	1,546,174	920	1,109	2:1	1,662	1,555,365	935	1,159	1:1
San Benito	99	62,296	629	1,116	5:1	97	62,296	642	21	5:1	106	62,353	588	23	5:1
San Bernardino	1,548	2,192,203	1,416	21	1:1	1,620	2,192,203	1,353	1,352	1:1	1,567	2,180,537	1,391	1,381	1:1
San Diego	2,622	3,351,786	1,278	1,340	1:1	2,656	3,351,786	1,261	2,750	1:1	2,659	3,343,355	1,257	2,779	1:1
San Francisco	443	883,869	1,995	2,748	1:3	449	883,869	1,968	1,243	1:3	437	897,806	2,054	1,225	1:3
San Joaquin	772	770,385	998	1,237	2:1	771	770,385	999	370	2:1	792	773,632	976	371	2:1
San Luis	229	280,393	1,224	373	1:1	227	280,393	1,235	230	1:1	222	277,259	1,248	225	1:1
San Mateo	650	774,485	1,192	233	1:1	629	774,485	1,231	872	1:1	605	773,244	1,278	858	1:1
Santa Barbara	341	454,593	1,333	873	1:1	352	454,593	1,291	326	1:1	352	451,840	1,283	324	1:1
Santa Clara	1,673	1,954,286	1,168	320	1:1	1,707	1,954,286	1,144	2,270	1:1	1,673	1,961,969	1,172	2,292	1:1
Santa Cruz	232	274,871	1,185	2,273	1:1	232	274,871	1,184	175	1:1	234	271,233	1,159	170	1:1
Shasta	206	178,773	868	180	2:1	199	178,773	898	107	2:1	189	178,045	942	115	2:1

County	RDA 18/19	Pop. 18/19	Pop. per RDA 18/19	DDS 18/19	RDA to DDS Ratio 18/19	RDA 19/20	Pop. 19/20	Pop. per RDA 19/20	DDS 19/20	RDA to DDS Ratio 19/20	RDA 20/21	Pop. 20/21	Pop. per RDA 20/21	DDS 20/21	RDA to DDS Ratio 20/21
Sierra	4	3,213	803	113	4:1	5	3,213	642	1	5:1	5	3,201	640	1	5:1
Siskiyou	29	44,584	1,537	1	1:1	33	44,584	1,351	23	1:1	34	44,461	1,307	24	1:1
Solano	621	441,307	711	23	2:1	646	441,307	683	283	2:1	641	440,224	686	287	2:2
Sonoma	705	500,675	710	278	2:1	686	500,675	729	397	2:1	671	492,980	734	393	2:1
Stanislaus	594	558,972	941	279	2:1	596	558,972	937	275	2:1	594	557,709	938	273	2:1
Sutter	109	97,490	894	52	2:1	116	97,490	840	54	2:1	124	100,750	812	56	2:1
Tehama	76	64,387	847	28	2:1	86	64,387	748	27	3:1	87	65,129	748	29	3:1
Trinity	6	13,688	2,281	3	3:1	5	13,688	2,737	3	2:1	4	13,548	3,387	4	1:1
Tulare	440	479,112	1,089	213	2:1	457	479,112	1,048	218	2:1	451	479,977	1,064	227	2:1
Tuolumne	82	54,590	666	48	2:1	73	54,590	747	45	2:1	75	54,917	732	47	2:1
Ventura	545	856,598	1,571	663	2:1	544	856,598	1,574	670	1:1	550	842,886	1.532	666	1:1
Yolo	197	222,581	1,130	114	1:1	194	222,581	1,147	113	2:1	196	221,705	1,131	114	2:1
Yuba	83	77,916	939	11	8:1	90	77,916	865	8	11:1	88	78,887	896	7	13:1
TOTAL	29,737	39,927,315	65,861	32,817	N/A	30,048	39,927,315	65,431	32,007	N/A	29,887	39,782,870	65,490	32,308	N/A

<sup>\*</sup>Population data obtained from Department of Finance, Demographic Research Unit \*\*Ratios are rounded to the nearest whole number

*The counties with the highest Population per RDA are:	Trinity County (1:3,387)		Alpine County (No RDAs)	
	Mono County (1:2,692)	*The counties with	San Benito County (1:588)	
	Modoc County (1:2,392)	the lowest Population	Glenn County (1:600)	
	Imperial County (1:2,220)	per RDA are:	Lassen County (1:600)	
	Los Angeles County (1:2,142)		Sierra County (1:640)	





#### **DENTAL BOARD OF CALIFORNIA**

2005 Evergreen St., Suite 1550, Sacramento, CA 95815 P (916) 263-2300 | F (916) 263-2140 | www.dbc.ca.gov



#### MEMORANDUM

DATE	August 2, 2021
то	Members of the Dental Assisting Council
FROM	Emilia Zuloaga, Dental Assisting Program Manager Dental Board of California
SUBJECT	<b>Agenda Item 7:</b> Update Regarding Administration of Registered Dental Assistant in Extended Functions (RDAEF) Examinations

#### <u>Update on RDAEF Clinical and Practical Examinations</u>

The RDAEF clinical and practical examinations were suspended in 2020 due to the COVID-19 pandemic. During the last 14 months, Board staff have continued to reach out to dental schools in both northern and southern California to reserve a location to administer the clinical and practical examinations but have been unsuccessful. However, in June of this year, the Board was able to secure a contract with Arthur A. Dugoni School of Dentistry, University of Pacific for the examinations. The RDAEF clinical and practical examinations will be administered by the Board on July 31, August 1, August 14, and August 15 in San Francisco. There were approximately 200 candidates in the queue for testing. All candidates were contacted and offered a space in the upcoming examinations. Many candidates decided not to test at this time and opted to see what happens with Senate Bill (SB) 607. If signed by the Governor, the legislation will go into effect January 1, 2022 and RDAEF candidates for licensure will not be required to take a clinical and/or practical examination.

#### Update on SB 607

SB 607 authored by Senators Min and Roth will eliminate the licensure requirement for RDAEFs to complete a clinical and/or practical examination. The bill was first introduced in the Senate on February 18, 2021 and is currently in the Assembly. The bill will need to go back to the Senate for concurrence on various amendments, unrelated to the RDAEF examinations, that have been made since leaving the Senate. As previously stated, if signed by the Governor, the legislation will go into effect January 1, 2022 and RDAEF candidates for licensure will be required to take only a written examination.

#### New RDAEF Written Examination

The RDAEF occupational analysis survey closed on July 24, 2021, and data are currently being analyzed. The final workshop for the occupational analysis will be

Agenda Item 7: Update Regarding Administration of the RDAEF Examinations
Dental Assisting Council Meeting
August 19, 2021 Page 1 of 2

held August 20-21, 2021. During this workshop, Office of Professional Examination Services (OPES) will work with subject matter experts (SMEs) to review the results of the occupational analysis and finalize a new examination outline. Following this workshop, OPES will make a recommendation to the board regarding adjustments to the number of items on the examination. In addition, OPES will provide the board with a validation report describing the occupational analysis process in early October.

The new RDAEF examination will be constructed based on the results of the occupational analysis and will be expanded to incorporate additional content that measures competencies related to cord retraction and final impression (previously measured by the practical and clinical examinations). The examination will be ready for implementation January 1, 2022.

After discussion between Board staff, OPES, and Board legal counsel, it was determined that RDAEF candidates who have already taken and passed a written examination will not be required to take the new exam.

#### **Action Requested**

No action requested.



#### **DENTAL BOARD OF CALIFORNIA**

2005 Evergreen St., Suite 1550, Sacramento, CA 95815 P (916) 263-2300 | F (916) 263-2140 | www.dbc.ca.gov



#### MEMORANDUM

DATE	August 2, 2021
то	Members of the Dental Assisting Council
FROM	Emilia Zuloaga, Dental Assisting Program Manager Dental Board of California
SUBJECT	Agenda Item 8: Update Regarding Orthodontic Assistant (OA) Written Examination

#### **Background**

At the April 30, 2021 DAC meeting, representatives from the Department of Consumer Affairs (DCA) Office of Professional Examination Services (OPES) provided an overview of the occupational analysis process. Based on the results of the occupational analysis that OPES conducted for the Orthodontic Assistant Permit (OAP), OPES recommended the OAP written examination (exam) be modified to adjust exam content by increasing the number of items from 65 scoreable and no pretest questions, to 75 scoreable and 25 pretest questions, and increasing the time candidates have to take the exam from 90 minutes to 120 minutes. Additionally, since the number of candidates taking the OAP written exam has substantially increased over the last 10 years, OPES recommended increasing the frequency of form change to help maintain the integrity of the examination process.

Since the April meeting, the orthodontic assistant portion of the Examination Candidate Manual was updated and will be available August 1, 2021. The exam is expected to launch on September 1, 2021.

No action required.